Diple         PAPACK-GLADSTONE PD         2588           NUMBER OF OFFENSES         0         0         0         193-2         347.8         0         541.0           Rate Per 100,000         0         0         0         0         0         2347.8         0         541.0           Number of Clearances         0         0         0         0         0         2	ORINumber	Agency	Population	Murder	Rape	Robbery	Assault	Burglary	Larceny	Auto Theft	Total	Months
Number of Offenses000059014Rate Per 100,000000193.2347.80541.01Number of Clearances000002014Number of Arrests000002014Number of Arrests000002014Number of Arrests000002014Number of OffensesNumber of Offenses000002014Number of Offenses001192033414131.8<		the second second state of the second state and second states and second states and second states are not set a										
Number of Ordenses         o <tho< th="">         o         o</tho<>	VJ0181500	PEAPACK-GLADSTONE PD	2588									
Number of Clearances         O		Number of Offenses		0	0	0	0	5	9	0	14	
Number of Arrests         0         0         0         0         0         0         0         2         0         14           Number of Arrests         0         0         0         0         0         2         0         2         0         2           ORINumber of Arrests         0         0         0         0         1         Burglary         Larceny         Auto Theft         Total         Mont           2021         Number of Offenses         0         0         1         1         9         20         3         34           Number of Offenses         0         0         1         1         9         20         3         34           Number of Offenses         0         0         1         1         9         20         3         34           Number of Offenses         0         0         1         0         2         2         5           ORINumber of Arrests         0         0         0         100         0         2         2         5           Number of Offenses         0         0         0         0         0         0         0         0         0         0 </td <td></td> <td>Rate Per 100,000</td> <td></td> <td>0</td> <td>0</td> <td>0</td> <td>0</td> <td>193.2</td> <td>347.8</td> <td>0</td> <td>541.0</td> <td></td>		Rate Per 100,000		0	0	0	0	193.2	347.8	0	541.0	
Partner Cleared         C <thc< th="">         C         C        &lt;</thc<>		Number of Clearances		0	0	0	0	0	2	0	2	
ORINUMBER         Agency         Population         Murder         Rape         Robbery         Assault         Burglary         Larceny         Auto Theft         Total         Monte           2021         NUIDESTONE PD         2588            3         34           Number of Offenses         0         0         1         9         20         3         34           Rate Per 100,000         0         0         0         1         9         20         3         34           Number of Clearances         0         0         1         0         2         2         5           Percent Cleared         0         0         0         100         0         100         67         15           ORINumber         Agency         Population         Murder         Rape         Robbery         Assault         Burglary         Larceny         Auto Theft         Total         Monte           NUMber of Offenses         0         0         0         0         2588         Burglary         Larceny         Auto Theft         Total         Mate           NUDB1500         PEAPACK-GLAOSTONE PD         2588          0         0		Percent Cleared		0	0	0	0	0	22	0	14	
Controlled         Agency         Opinional		Number of Arrests		0	0	0	0	0	2	0	2	
NU181500PEAPACK-GLADSTONE PD258Number of Offenses001190334Rate Per 100,0000038.638.6347.8772.8115.91,313.8Number of Clearances00010225Percent Cleared000100225ORINOMEAgencyPopulationNumber of ArrestsNumber of ArrestsNumber of ArrestsNumber of ArrestsNumber of ClearancesNumber of Clearan	ORINumbe	r Agency	Population	Murder	Rape	Robbery	Assault	Burglary	Larceny	Auto Theft	Total	Months
Number of Offenses       0       1       1       9       20       3       34         Rate Per 100,000       0       38.6       38.6       347.8       772.8       115.9       1,313.8         Number of Clearances       0       0       0       1       0       2       2       5         Percent Cleared       0       0       0       100       0       2       2       5         Number of Arrests       0       0       0       100       0       2       2       5         ORINUmber       Agency       Population       Murder       Rape       Robbery       Assault       Burglary       Larceny       Aut Theft       Total       Mont         101500       PEAPACK-GLADSTONE PD       2588 <td>2023</td> <td>1</td> <td></td>	2023	1										
Number of Orientses         O         O         S         L         C         T	J0181500	PEAPACK-GLADSTONE PD	2588								122.14	
Number of Clearances         0         0         0         1         0         2         2         5           Percent Cleared         0         0         0         100         0         10         677         15           Number of Arrests         0         0         0         100         2         2         5           ORINumber         Agency         Population         Murder         Rape         Robbery         Assault         Burglary         Larceny         Auto Theft         Total         Mont           2020         Vul181500         PEAPACK-GLADSTONE PD         2588             1         21               1         21		Number of Offenses		0	0	1						1
Number of clearances         0         0         0         1         1		Rate Per 100,000		0	0	38.6	38.6					
Number of Arrests         0         0         0         1         0         2         2         5           ORINumber         Agency         Population         Murder         Rape         Robbery         Assault         Burglary         Larceny         Auto Theft         Total         Mont           2020         Mumber of Offenses         0         0         0         7         13         1         21           Rate Per 100,000         2588         0         0         0         0         270.5         502.3         38.6         811.4           Number of Offenses         0<		Number of Clearances		0	0	0	1	0	2			
Number of ArtestsO C C C C C C C C C C C C C C C C C C C		Percent Cleared		0	0	0	100	0				
Okinomial         Agency         Fopmintion         Market         Market <thm< td=""><td></td><td>Number of Arrests</td><td></td><td>0</td><td>0</td><td>A DESCRIPTION OF TAXABLE PARTY OF TAXABLE PARTY.</td><td></td><td>STREET, STREET, STREET</td><td>Development of the second second second</td><td></td><td>CASE NO. 1</td><td></td></thm<>		Number of Arrests		0	0	A DESCRIPTION OF TAXABLE PARTY OF TAXABLE PARTY.		STREET, STREET	Development of the second second second		CASE NO. 1	
MU181500PEAPACK-GLADSTONE PD2588Number of Offenses000713121Rate Per 100,0000000270.5502.338.6811.4Number of Clearances000000000Percent Cleared00000000000ORINumber of Arrests000 <td>A DE LA CARGE AND AND AND AND AND AND AND AND AND AND</td> <td></td> <td>Population</td> <td>Murder</td> <td>Rape</td> <td>Robbery</td> <td>Assault</td> <td>Burglary</td> <td>Larceny</td> <td>Auto Theft</td> <td>Total</td> <td>Months</td>	A DE LA CARGE AND		Population	Murder	Rape	Robbery	Assault	Burglary	Larceny	Auto Theft	Total	Months
Number of Offenses         0         0         0         0         7         13         1         21           Rate Per 100,000         0         0         0         0         270.5         502.3         38.6         811.4           Number of Clearances         0 <t< td=""><td>202</td><td>0</td><td></td><td></td><td></td><td></td><td></td><td></td><td></td><td></td><td></td><td></td></t<>	202	0										
Number of Offenses       0       0       0       0       0       0       270.5       502.3       38.6       811.4         Number of Clearances       0	J0181500	PEAPACK-GLADSTONE PD	2588								24	
Number of Clearances         0		Number of Offenses										1
Number of Clearances         0		Rate Per 100,000		0								
Percent Cleared000000000Number of Arrests00000000000ORINumberAgencyPopulationMurderRapeRobberyAssaultBurglaryLarcenyAuto TheftTotalMont2019VJ0181500PEAPACK-GLADSTONE PD258825882135213621Number of Offenses00000115521Rate Per 100,00000000020221Percent Clearances0000000000Percent Cleared000000000000		Number of Clearances		0								
Number of Arrests000 <td></td> <td>Percent Cleared</td> <td></td> <td>0</td> <td></td> <td></td> <td></td> <td></td> <td></td> <td></td> <td></td> <td></td>		Percent Cleared		0								
OKINITISE/         Agency         Committee/         Magency         Committee/         Magency         Committee/         Magency         Committee/         Magency         Committee/         Committee/ <thcommittee <="" th=""> <thcommittee <="" th="">         &lt;</thcommittee></thcommittee>	NAMES OF BRIDE STATES									A CONTRACTOR OF STREET		No-salta
NJ0181500         PEAPACK-GLADSTONE PD         2588           Number of Offenses         0         0         0         11         5         5         21           Rate Per 100,000         0         0         0         0         425.0         193.2         193.2         811.4           Number of Clearances         0         0         0         0         0         2         0         2           Percent Cleared         0         0         0         0         0         40         0         10	and the second second second second second		Population	Murder	Rape	Robbery	Assault	Burglary	Larceny	Auto Theft	lotal	Wonths
Number of Offenses         0         0         0         0         11         5         5         21           Rate Per 100,000         0         0         0         0         425.0         193.2         193.2         811.4           Number of Clearances         0         0         0         0         0         2         0         2           Percent Cleared         0         0         0         0         0         40         0         10	201	9										
Number of Offenses       0       0       0       0       0       0       1 <th1< th=""> <th1< th=""> <th1< th=""></th1<></th1<></th1<>	IJ0181500	PEAPACK-GLADSTONE PD	2588								24	
Number of Clearances         0         0         0         0         0         0         2         0         2           Percent Cleared         0         0         0         0         0         0         40         0         10		Number of Offenses		0								
Percent Cleared         0         0         0         0         0         0         0         0         10		Number of Offenses				0	0	425.0	193.2	193.2	811.4	
Percent cleared of of of of of of of other				0	~						2	
		Rate Per 100,000			~		0	0	2			
		Rate Per 100,000 Number of Clearances		0	0	0	0	0	2			

(\*

4

ORINumber	Agency	Population	Murder	Rape	Robbery	Assault	Burglary	Larceny	Auto Theft	Total	Months
2018	3										
NJ0181500	PEAPACK-GLADSTONE PD	2588									
	Number of Offenses		0	0	0	0	10	9	0	19	12
	Rate Per 100,000		0	0	0	0	386.4	347.8	0	734.2	
	Number of Clearances		0	0	0	0	2	2	0	4	
	Percent Cleared		0	0	0	0	20	22	0	21	
	Number of Arrests		0	0	0	0	2	1	0	3	

1.

ý.

ORINumber	Agency	Population	Murder	Rape	Robbery	Assault	Burglary	Larceny	Auto Theft	Total	Months
2017	1										
NJ0181500	PEAPACK-GLADSTONE PD	2570									
	Number of Offenses		0	(	0 0	3	7	10	0	20	12
	Rate Per 100,000		0	(	0 0	116.7	272.4	389.1	0	778.2	
	Number of Clearances		0	(	0 C	2	2	4	0	8	
	Percent Cleared		0	(	0 C	67	29	40	0	40	
	Number of Arrests		0	(	0 0	0	0	2	0	2	

ORINumber	Agency	Population	Murder	Rape	Robbery	Assault	Burglary	Larceny	Auto Theft	Total	Months
2016	5										
NJ0181500	PEAPACK-GLADSTONE PD	2570									
	Number of Offenses		0	0	0	0	13	12	2	27	12
	Rate Per 100,000		0	0	0	0	505.8	466.9	77.8	1,050.6	
	Number of Clearances		0	0	0	0	3	3	1	7	
	Percent Cleared		0	0	0	0	23	25	50	26	
	Number of Arrests		0	0	0	0	0	2	0	2	

ORINumber	Agency	Population	Murder	Rape	Robbery	Assault	Burglary	Larceny	Auto Theft	Total	Mo
2015											
NJ0181500	PEAPACK-GLADSTONE PD	2570									
	Number of Offenses		0	1	0	0	1	11	0	13	
	Rate Per 100,000		0	38.9	0	0	38.9	428.0	0	505.8	
	Number of Clearances		0	1	0	0	0	1	0	2	
	Percent Cleared		0	100	0	0	0	9	0	15	
	Number of Arrests		0	0	0	0	0	0	0	0	
ORINumber	Agency	Population	Murder	Rape	Robbery	Assault	Burglary	Larceny	Auto Theft	Total	Mo
2014	ł										
NJ0181500	PEAPACK-GLADSTONE PD	2570									
	Number of Offenses		0	0	0	0	3	7	0	10	
	Rate Per 100,000		0	0	0	0	116.7	272.4	0	389.1	
	Number of Clearances		0	0	0	0	1	3	0	4	
	Percent Cleared		0	0	0	0	33	43	0	40	
	Number of Arrests		0	0	0	0	0	0	0	0	
ORINumbe	Agency	Population	Murder	Rape	Robbery	Assault	Burglary	Larceny	Auto Theft	Total	Mo
2013	3										
	PEAPACK-GLADSTONE PD	2570								22	
NJ0181500			0	0	0	0	2	19	2	23	
NJ0181500	Number of Offenses		0						0.7527 0.27		
NJ0181500	Number of Offenses Rate Per 100,000		0	0	0	0	77.8	739.3	77.8	894.9	
NJ0181500				0 0	0	0	2	6	2	10	
NJ0181500	Rate Per 100,000		0		0 0	0 0	2 100	6 32	2 100	10 43	
NJ0181500	Rate Per 100,000 Number of Clearances		0 0 0	0 0 0	0 0 0	0 0 0	2 100 0	6 32 0	2 100 2	10 43 2	B.d
ORINumbe	Rate Per 100,000 Number of Clearances Percent Cleared Number of Arrests Agency	Population	0 0 0	0 0	0 0	0 0	2 100	6 32	2 100	10 43	Ma
	Rate Per 100,000 Number of Clearances Percent Cleared Number of Arrests Agency	Population 2570	0 0 0	0 0 0	0 0 Robbery	0 0 Assault	2 100 0 Burglary	6 32 0 Larceny	2 100 2 Auto Theft	10 43 2 Total	Mo
ORINumbe 201	Rate Per 100,000 Number of Clearances Percent Cleared Number of Arrests Agency 2		0 0 0	0 0 0	0 0 0	0 0 <b>Assault</b> 1	2 100 0 Burglary 3	6 32 0 Larceny 10	2 100 2 Auto Theft	10 43 2 <b>Total</b>	Mo
ORINumbe 201	Rate Per 100,000 Number of Clearances Percent Cleared Number of Arrests Agency PEAPACK-GLADSTONE PD		0 0 0 <b>Murder</b>	0 0 <b>Rape</b>	0 0 Robbery	0 0 Assault	2 100 0 Burglary	6 32 0 <b>Larceny</b> 10 389.1	2 100 2 Auto Theft 0 0	10 43 2 <b>Total</b> 14 544.7	Mo
ORINumbe 201	Rate Per 100,000Number of ClearancesPercent ClearedNumber of ArrestsPercent ClearedNumber of ArrestsPEAPACK-GLADSTONE PDNumber of Offenses		0 0 0 Murder	0 0 <b>Rape</b> 0	0 0 <b>Robbery</b> 0	0 0 <b>Assault</b> 1	2 100 0 Burglary 3	6 32 0 Larceny 10	2 100 2 Auto Theft	10 43 2 <b>Total</b>	Mo



Beginning Date: 01/01/2012

Ending Date: 12/31/2012

Page 1 of 2

## **Supplement Return A**

### Agency: PEAPACK-GLADSTONE PD

are a set o sectore a compre	ant work the works in the state of the	THE REPORT OF THE PROPERTY OF	CHARTER COLOR	102270407237429+****2
Actual Offenses	Value of Property	Type of Property	TEAP JOILS STATUS TO BE STOLEN	Recovered
0	0	Currency, Notes, Etc.		0
0	0	Jewelry and Precious Metals	0	0
0	0	Clothing and Furs	0	0
0	0	Locally Stolen Motor Vehicles	0	0
0	0	Office Equipment	0	0
0	0	Televisions, Radios, Stereos, Etc.	0	0
0	0	Firearms	0	0
0	0	Household Goods	0	0
0	0			
0	0			0
0	0	Livestock	0	0
		Miscellaneous	5,720	0
2	80	TOTAL	16,884	0
0	0			
0	0			
0	0			
1	3,500			
3	3,580			
7	13,214			
1	50			
2	40			
10	13,304			
C	0 0			
	16,884			
C	0			
0	0	]		
0	0 0	]		
1	50			
C	0 0	]		
		Offenses         Property           0         0           0         0           0         0           0         0           0         0           0         0           0         0           0         0           0         0           0         0           0         0           0         0           0         0           0         0           0         0           0         0           0         0           1         3,500           3         3,580           1         50           2         40           1         50           2         40           1         50           2         40           10         13,304           0         0           0         0           0         0           0         0           0         0           0         0           0         0           0         0	Offenses         Property           0         0           1         3,500           3         3,580           7         13,214           1         50           2         40           10         13,304           0         0           0         0           0         0           0         0	Offenses         Property         Stolent           0         0         0         11,164           0         0         0         0         0           0         0         0         0         0         0           0         0         0         0         0         0         0           0 </td



### Page 2 of 2

### Beginning Date: 01/01/2012

Ending Date: 12/31/2	2012
----------------------	------

Classification of Offenses	Actual Offenses	Value of Property
BICYCLES	0	0
FROM BUILDING (except c and h)	0	0
FROM ANY COIN-OPERATED MACHINES (parking meters, etc.)	0	0
ALL OTHER	9	13,254
TOTAL LARCENIES (Same as Item 6)	10	13,304
MOTOR VEHICLES RECOVERED (STOLEN LOCALLY AND RECOVERED LOCALLY )	0	
STOLEN LOCALLY AND RECOVERED BY OTHER JURISDICTIONS	0	
TOTAL LOCALLY STOLEN MOTOR VEHICLES RECOVERED	0	
STOLEN IN OTHER JURISDICTIONS AND RECOVERED LOCALLY	0	



Beginning Date: 01/01/2013

Ending Date: 12/31/2013

Page 1 of 2

## **Supplement Return A**

## Agency: PEAPACK-GLADSTONE PD

Agency TEATACK CEADOTORETD					we want wat the state of the
Classification of Offenses	Actual Offenses	Value.of Property	Type of Property	Stolen	Recovered
MURDER AND NONNEGLIGENT MANSLAUGHTER	0	0	Currency, Notes, Etc.	9,257	2
RAPE	0	0	Jewelry and Precious Metals	37,100	0
ROBBERY - HIGHWAY (streets, alleys, etc.)	0	0	Clothing and Furs	0	0
COMMERCIAL HOUSE (except c, d, and f)	0	0	Locally Stolen Motor Vehicles	96,500	96,500
GAS OR SERVICE STATION	0	0	Office Equipment	0	0
CONVENIENCE STORE	0	0	Televisions, Radios, Stereos, Etc.	0	0
RESIDENCE	0	0	Firearms	0	0
BANK	0	0	Household Goods	0	C
MISCELLANEOUS	C	0			-
TOTAL ROBBERY	C	0	Consumable Goods	0	0
BURGLARY - BREAKING OR ENTERING -	C	0	Livestock	0	0
RESIDENCE (dwelling) NIGHT (6 p.m 6 a.m.)			Miscellaneous	4,180	650
DAY (6 a.m 6 p.m.)	C	0	TOTAL	147,037	97,152
UNKNOWN	1	0			
NON-RESIDENCE (store, office, etc.) NIGHT (6 p.m 6 a.m.)	1	0			
DAY (6 a.m 6 p.m.)	0	0 0			
UNKNOWN	(	0 0			
TOTAL BURGLARY	1	2 0			
LARCENY - THEFT (Except Motor Vehicle Theft) - \$200 AND OVER	1:	2 50,280			
\$50 TO \$199		3 210			
UNDER \$50		4 47			
TOTAL LARCENY (Same as Item 6x)	1	9 50,537			
MOTOR VEHICLE THEFT (Include Alleged Joy Ride)		2 96,500			
GRAND TOTAL - ALL ITEMS		147,037			
ADDITIONAL ANALYSIS OF LARCENY AND MOTOR VEHICLE THEFT - 6x. NATURE OF LARCENIES UNDER ITEM 6 (POCKET- PICKING)		D C			
PURSE-SNATCHING		o c			
SHOPLIFTING		o c			
FROM MOTOR VEHICLES (except e)		2 655	3		
MOTOR VEHICLE PARTS AND ACCESSORIES		1 250			



Page 2 of 2

# Ending Date: 12/31/2013

## Beginning Date: 01/01/2013

Classification of Offenses		Value of Property
BICYCLES	0	0
FROM BUILDING (except c and h)	4	7,226
FROM ANY COIN-OPERATED MACHINES (parking meters, etc.)	0	0
ALL OTHER	12	42,406
TOTAL LARCENIES (Same as Item 6)	19	50,537
MOTOR VEHICLES RECOVERED (STOLEN LOCALLY AND RECOVERED LOCALLY )	0	
STOLEN LOCALLY AND RECOVERED BY OTHER JURISDICTIONS	2	
TOTAL LOCALLY STOLEN MOTOR VEHICLES RECOVERED	2 1997 - 1997 - 1997 <b>2</b> 1998 - 1997	
STOLEN IN OTHER JURISDICTIONS AND RECOVERED LOCALLY	1	

Grand Totals for 'Property Stolen by Type and Value' and 'Property Stolen by Classification' may not match due to NIBRS conversion specification set by the FBI.



Ending Date: 12/31/2014

Page 1 of 2

Beginning Date: 01/01/2014

\_\_\_\_\_

## **Supplement Return A**

### Agency: PEAPACK-GLADSTONE PD

Classification of Offenses	Actual Offenses	Value of Property	Type of Property	Stolen	Recovered
MURDER AND NONNEGLIGENT MANSLAUGHTER	0	0	Currency, Notes, Etc.	99,819	0
RAPE	0	0	Jewelry and Precious Metals	6,000	0
ROBBERY - HIGHWAY (streets, alleys, etc.)	0	0	Clothing and Furs	0	0
COMMERCIAL HOUSE (except c, d, and f)	0	0	Locally Stolen Motor Vehicles	0	0
GAS OR SERVICE STATION	0	0	Office Equipment	0	0
CONVENIENCE STORE	0	0	Televisions, Radios, Stereos, Etc.	0	0
RESIDENCE	0	0	Firearms	0	0
BANK	0	0	Household Goods	0	0
MISCELLANEOUS	0	0		0	
TOTAL ROBBERY	0	0	Consumable Goods		
BURGLARY - BREAKING OR ENTERING -	0	0	Livestock	0	
RESIDENCE (dwelling) NIGHT (6 p.m 6 a.m.)			Miscellaneous	1,685	180
DAY (6 a.m 6 p.m.)	0	0	TOTAL	107,504	180
UNKNOWN	2	6,025			<b>.</b>
NON-RESIDENCE (store, office, etc.) NIGHT (6 p.m 6 a.m.)	0	0 0			
DAY (6 a.m 6 p.m.)	C	0			
UNKNOWN	1	4,230			
TOTAL BURGLARY	3	10,255			
LARCENY - THEFT (Except Motor Vehicle Theft) - \$200 AND OVER	2	96,689			
\$50 TO \$199	5	5 560			
UNDER \$50	(	0 0			
TOTAL LARCENY (Same as Item 6x)	7	97,249			
MOTOR VEHICLE THEFT (Include Alleged Joy Ride)	(	0 0			
GRAND TOTAL - ALL ITEMS		107,504			
ADDITIONAL ANALYSIS OF LARCENY AND MOTOR VEHICLE THEFT - 6x. NATURE OF LARCENIES UNDER ITEM 6 (POCKET- PICKING)	(	D C			
PURSE-SNATCHING	(	о <u>с</u>			
SHOPLIFTING	(	0 0			
FROM MOTOR VEHICLES (except e)	(	р (			
MOTOR VEHICLE PARTS AND ACCESSORIES		0 0			

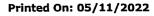


### Beginning Date: 01/01/2014

### Ending Date: 12/31/2014

Page 2 of 2

Classification of Offenses	Actual Offenses	Value of Property
BICYCLES	1	80
FROM BUILDING (except c and h)	2	1,300
FROM ANY COIN-OPERATED MACHINES (parking meters, etc.)	0	0
ALL OTHER	4	95,869
TOTAL LARCENIES (Same as Item 6)	7	97,249
MOTOR VEHICLES RECOVERED (STOLEN LOCALLY AND RECOVERED LOCALLY )	0	1000020000
STOLEN LOCALLY AND RECOVERED BY OTHER JURISDICTIONS	0	
TOTAL LOCALLY STOLEN MOTOR VEHICLES RECOVERED	0	
STOLEN IN OTHER JURISDICTIONS AND RECOVERED LOCALLY	0	





Page 1 of 2

Beginning Date: 01/01/2015

Ending Date: 12/31/2015

## **Supplement Return A**

### Agency: PEAPACK-GLADSTONE PD

Classification of Offenses	Actual Offenses	Value of Property	Type of Property	Stolen	Recovered
MURDER AND NONNEGLIGENT MANSLAUGHTER	0	0	Currency, Notes, Etc.	7,150	0
RAPE	1	0	Jewelry and Precious Metals	0	0
ROBBERY - HIGHWAY (streets, alleys, etc.)	0	0	Clothing and Furs	50	0
COMMERCIAL HOUSE (except c, d, and f)	0	0	Locally Stolen Motor Vehicles	0	0
GAS OR SERVICE STATION	0	0	Office Equipment	0	0
CONVENIENCE STORE	0	0	Televisions, Radios, Stereos, Etc.	0	0
RESIDENCE	0	0	Firearms	0	0
BANK	0	0	Household Goods	0	0
MISCELLANEOUS	0	0		0	
TOTAL ROBBERY	0	0	Consumable Goods		
BURGLARY - BREAKING OR ENTERING -	0	0	Livestock	0	0
RESIDENCE (dwelling) NIGHT (6 p.m 6 a.m.)			Miscellaneous	3,450	500
DAY (6 a.m 6 p.m.)	C	0	TOTAL	10,650	500
UNKNOWN	C	0			
NON-RESIDENCE (store, office, etc.) NIGHT (6 p.m 6 a.m.)	1	0			
DAY (6 a.m 6 p.m.)	c	0			
UNKNOWN	C	0			
TOTAL BURGLARY	1	0			
LARCENY - THEFT (Except Motor Vehicle Theft) - \$200 AND OVER	5	5 10,100			
\$50 TO \$199	e	550			
UNDER \$50	(	0 0			
TOTAL LARCENY (Same as Item 6x)	11	10,650			
MOTOR VEHICLE THEFT (Include Alleged Joy Ride)	(	0 0			
GRAND TOTAL - ALL ITEMS		10,650			
ADDITIONAL ANALYSIS OF LARCENY AND MOTOR VEHICLE THEFT - 6x. NATURE OF LARCENIES UNDER ITEM 6 (POCKET- PICKING)	(	D C			
PURSE-SNATCHING		0 0			
SHOPLIFTING		0 0			
FROM MOTOR VEHICLES (except e)		0 0			
MOTOR VEHICLE PARTS AND ACCESSORIES		0 0			



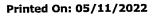
#### Page 2 of 2

### Beginning Date: 01/01/2015

### Ending Date: 12/31/2015

Classification of Offenses	Actual Offenses	Value of Property
BICYCLES	0	0
FROM BUILDING (except c and h)	2	1,500
FROM ANY COIN-OPERATED MACHINES (parking meters, etc.)	0	0
ALL OTHER	9	9,150
TOTAL LARCENIES (Same as Item 6)	11	10,650
MOTOR VEHICLES RECOVERED (STOLEN LOCALLY AND RECOVERED LOCALLY )	0	
STOLEN LOCALLY AND RECOVERED BY OTHER JURISDICTIONS	0	
TOTAL LOCALLY STOLEN MOTOR VEHICLES RECOVERED	· · · 0	
STOLEN IN OTHER JURISDICTIONS AND RECOVERED LOCALLY	1	

Grand Totals for 'Property Stolen by Type and Value' and 'Property Stolen by Classification' may not match due to NIBRS conversion specification set by the FBI.





Beginning Date: 01/01/2016

Ending Date: 12/31/2016

Page 1 of 2

## **Supplement Return A**

### Agency: PEAPACK-GLADSTONE PD

		Value of			
Classification of Offenses	Actual Offenses	Property	Type of Property	CARGE CREWS STATES INCLUS.	Recovered
MURDER AND NONNEGLIGENT	0	0	Currency, Notes, Etc.	5,505	950
MANSLAUGHTER	0	0	Jewelry and Precious Metals	0	0
ROBBERY - HIGHWAY (streets, alleys, etc.)	0	0	Clothing and Furs	0	0
COMMERCIAL HOUSE (except c, d, and f)	0	0	Locally Stolen Motor Vehicles	34,000	17,000
GAS OR SERVICE STATION	0	0	Office Equipment	0	0
CONVENIENCE STORE	0	0	Televisions, Radios, Stereos, Etc.	0	C
RESIDENCE	0	0	Firearms	0	C
BANK	0	0	Household Goods	0	C
MISCELLANEOUS	0	0		0	c
TOTAL ROBBERY	Q	0	Consumable Goods		
BURGLARY - BREAKING OR ENTERING -	3	20	Livestock	0	C
RESIDENCE (dwelling) NIGHT (6 p.m 6 a.m.)			Miscellaneous	10,665	230
DAY (6 a.m 6 p.m.)	C	0	TOTAL	50,170	18,180
UNKNOWN	1	0			
NON-RESIDENCE (store, office, etc.) NIGHT (6 p.m 6 a.m.)	ξ	3 25			
DAY (6 a.m 6 p.m.)	· ·	0			
UNKNOWN	(	0			
TOTAL BURGLARY	1:	3 45			
LARCENY - THEFT (Except Motor Vehicle Theft) - \$200 AND OVER	4	4 15,475			
\$50 TO \$199		5 560			
UNDER \$50		3 90			
TOTAL LARCENY (Same as Item 6x)	1:	2 16,125	5		
MOTOR VEHICLE THEFT (Include Alleged Joy Ride)		2 34,000			
GRAND TOTAL - ALL ITEMS		50,170			
ADDITIONAL ANALYSIS OF LARCENY AND MOTOR VEHICLE THEFT - 6x. NATURE OF LARCENIES UNDER ITEM 6 (POCKET- PICKING)		0 0			
PURSE-SNATCHING		0 (	0		
SHOPLIFTING		0 0	ס		
FROM MOTOR VEHICLES (except e)		0	ס		
MOTOR VEHICLE PARTS AND ACCESSORIES		0			



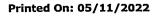
## Page 2 of 2

Beginning	Date:	01/01	/2016
-----------	-------	-------	-------

Ending	Date:	12/31/2016	5
--------	-------	------------	---

Classification of Offenses	Actual Offenses	Value of Property
BICYCLES	0	0
FROM BUILDING (except c and h)	0	0
FROM ANY COIN-OPERATED MACHINES (parking meters, etc.)	0	0
ALL OTHER	12	16,125
TOTAL LARCENIES (Same as Item 6)	12	16,125
MOTOR VEHICLES RECOVERED (STOLEN LOCALLY AND RECOVERED LOCALLY )	0	
STOLEN LOCALLY AND RECOVERED BY OTHER JURISDICTIONS	1	
TOTAL LOCALLY STOLEN MOTOR VEHICLES RECOVERED	1.	
STOLEN IN OTHER JURISDICTIONS AND RECOVERED LOCALLY	0	

Grand Totals for 'Property Stolen by Type and Value' and 'Property Stolen by Classification' may not match due to NIBRS conversion specification set by the FBI.





Ending Date: 12/31/2017

Page 1 of 2

## **Supplement Return A**

### Agency: PEAPACK-GLADSTONE PD

Beginning Date: 01/01/2017

	Actual	Value of			
Classification of Offenses	Offenses	Property.	Type of Property	Stolen :	
MURDER AND NONNEGLIGENT MANSLAUGHTER	0	0	Currency, Notes, Etc.	204,224	3,400
RAPE	0	0	Jewelry and Precious Metals	10,000	0
ROBBERY - HIGHWAY (streets, alleys, etc.)	0	0	Clothing and Furs	6,000	6,000
COMMERCIAL HOUSE (except c, d, and f)	0	0	Locally Stolen Motor Vehicles	0	0
GAS OR SERVICE STATION	0	0	Office Equipment	0	0
CONVENIENCE STORE	0	0	Televisions, Radios, Stereos, Etc.	0	0
RESIDENCE	0	0	Firearms	0	0
BANK	0	0	Household Goods	0	0
MISCELLANEOUS	0	0		0	0
TOTAL ROBBERY	0	0	Consumable Goods		
BURGLARY - BREAKING OR ENTERING -	0	0	Livestock	0	0
RESIDENCE (dwelling) NIGHT (6 p.m 6 a.m.)			Miscellaneous	10,595	440
DAY (6 a.m 6 p.m.)	0	0	TOTAL	230,819	9,840
UNKNOWN	2	10;005			
NON-RESIDENCE (store, office, etc.) NIGHT (6 p.m 6 a.m.)	4	. 0			
DAY (6 a.m 6 p.m.)	1	1,100			
UNKNOWN	(	) 0			
TOTAL BURGLARY	7	11,105			
LARCENY - THEFT (Except Motor Vehicle Theft) - \$200 AND OVER	Ę	219,524			
\$50 TO \$199		190			
UNDER \$50	(				
TOTAL LARCENY (Same as Item 6x)	1(	219,714			
MOTOR VEHICLE THEFT (Include Alleged Joy Ride)	(				
GRAND TOTAL - ALL ITEMS	:	230,819			
ADDITIONAL ANALYSIS OF LARCENY AND MOTOR VEHICLE THEFT - 6x. NATURE OF LARCENIES UNDER ITEM 6 (POCKET- PICKING)					
PURSE-SNATCHING		0 (			
SHOPLIFTING		0 0			
FROM MOTOR VEHICLES (except e)		0 0			
MOTOR VEHICLE PARTS AND ACCESSORIES		0 0			

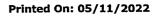


#### Page 2 of 2

### Beginning Date: 01/01/2017

Classification of Offenses	Actual Offenses	Value of Property
BICYCLES	0	0
FROM BUILDING (except c and h)	0	0
FROM ANY COIN-OPERATED MACHINES (parking meters, etc.)	0	0
ALLOTHER	10	219,714
TOTAL LARCENIES (Same as Item 6)	10	219,714
MOTOR VEHICLES RECOVERED (STOLEN LOCALLY AND RECOVERED LOCALLY )	0	
STOLEN LOCALLY AND RECOVERED BY OTHER JURISDICTIONS	0	
TOTAL LOCALLY STOLEN MOTOR VEHICLES RECOVERED	0	
STOLEN IN OTHER JURISDICTIONS AND RECOVERED LOCALLY	0	

Grand Totals for 'Property Stolen by Type and Value' and 'Property Stolen by Classification' may not match due to NIBRS conversion specification set by the FBI.





Ending Date: 12/31/2018

Page 1 of 2

## **Supplement Return A**

## Agency: PEAPACK-GLADSTONE PD

Beginning Date: 01/01/2018

Classification of Offenses	Actual Offenses	Value of Property	Type of Property	Stolen	Recovered
MURDER AND NONNEGLIGENT	0	0	Currency, Notes, Etc.	4,364	0
MANSLAUGHTER	0	0	Jewelry and Precious Metals	0	0
ROBBERY - HIGHWAY (streets, alleys, etc.)	0	0	Clothing and Furs	75	0
COMMERCIAL HOUSE (except c, d, and f)	0	0	Locally Stolen Motor Vehicles	0	0
GAS OR SERVICE STATION	0	0	Office Equipment	0	0
CONVENIENCE STORE	0	0	Televisions, Radios, Stereos, Etc.	0	0
RESIDENCE	0	0	Firearms	0	0
BANK	0	0	Household Goods	0	0
MISCELLANEOUS	0	0		0	0
TOTAL ROBBERY	0	0	Consumable Goods		
BURGLARY - BREAKING OR ENTERING -	C	0	Livestock	0	
RESIDENCE (dwelling) NIGHT (6 p.m 6 a.m.)			Miscellaneous	2,263	935
DAY (6 a.m 6 p.m.)	2	370	TOTAL	6,702	935
UNKNOWN	0	0			• <u>····</u> •••••
NON-RESIDENCE (store, office, etc.) NIGHT (6 p.m 6 a.m.)	7	414			
DAY (6 a.m 6 p.m.)	1	0			
UNKNOWN	(	0 0			
TOTAL BURGLARY	1(	784			
LARCENY - THEFT (Except Motor Vehicle Theft) - \$200 AND OVER		5 5,655			
\$50 TO \$199		3 233			
UNDER \$50	1	1 30			
TOTAL LARCENY (Same as Item 6x)		5,918			
MOTOR VEHICLE THEFT (Include Alleged Joy Ride)					
GRAND TOTAL - ALL ITEMS		6,702			
ADDITIONAL ANALYSIS OF LARCENY AND MOTOR VEHICLE THEFT - 6x. NATURE OF LARCENIES UNDER ITEM 6 (POCKET- PICKING)		0 0		·	
PURSE-SNATCHING		0 (			
SHOPLIFTING		0 (			
FROM MOTOR VEHICLES (except e)		0 (			
MOTOR VEHICLE PARTS AND ACCESSORIES		0 0			



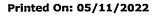
### Beginning Date: 01/01/2018

### Ending Date: 12/31/2018

Page 2 of 2

Classification of Offenses	Actual <sup>1</sup> Offenses	Value of Property
BICYCLES	0	0
FROM BUILDING (except c and h)	2	175
FROM ANY COIN-OPERATED MACHINES (parking meters, etc.)	0	0
ALL OTHER	7	5,743
TOTAL LARCENIES (Same as Item 6)	9	5,918
MOTOR VEHICLES RECOVERED (STOLEN LOCALLY AND RECOVERED LOCALLY )	0	
STOLEN LOCALLY AND RECOVERED BY OTHER JURISDICTIONS	0	
TOTAL LOCALLY STOLEN MOTOR VEHICLES RECOVERED	0	
STOLEN IN OTHER JURISDICTIONS AND RECOVERED LOCALLY	0	

Grand Totals for 'Property Stolen by Type and Value' and 'Property Stolen by Classification' may not match due to NIBRS conversion specification set by the FBI.





Ending Date: 12/31/2019

Page 1 of 2

\_\_\_\_\_

Beginning Date: 01/01/2019

## **Supplement Return A**

### Agency: PEAPACK-GLADSTONE PD

Classification of Offenses	Actual Offenses	Value of Property	Type of Property	Stolen	Recovered
MURDER AND NONNEGLIGENT	Ollenses 0	0	Currency, Notes, Etc.	444	0
MANSLAUGHTER RAPE	0	0	Jeweiry and Precious Metals	195	0
ROBBERY - HIGHWAY (streets, alleys, etc.)	0		Clothing and Furs	0	0
COMMERCIAL HOUSE (except c, d, and f)	0		Locally Stolen Motor Vehicles	211,445	41,500
GAS OR SERVICE STATION	0		Office Equipment	0	0
	0				•
	0		Televisions, Radios, Stereos, Etc.	0	0
RESIDENCE	0		Firearms	0	0
BANK			Household Goods	0	0
MISCELLANEOUS	0	ļ	Consumable Goods	9	0
TOTAL ROBBERY	0	_	Livestock	0	0
BURGLARY - BREAKING OR ENTERING - RESIDENCE (dwelling) NIGHT (6 p.m 6 a.m.)	1	174	Miscellaneous	350	0
DAY (6 a.m 6 p.m.)	1	0	TOTAL	212,443	41,500
UNKNOWN	3	0			
NON-RESIDENCE (store, office, etc.) NIGHT (6 p.m 6 a.m.)	4	0			
DAY (6 a.m 6 p.m.)	2	0			
UNKNOWN	C	0			
TOTAL BURGLARY	11	174			
LARCENY - THEFT (Except Motor Vehicle Theft) - \$200 AND OVER	2	. 560			
\$50 TO \$199	2	255			
UNDER \$50	1	9			
TOTAL LARCENY (Same as Item 6x)		5 824			
MOTOR VEHICLE THEFT (Include Alleged Joy Ride)	Ę	5 211,445			
GRAND TOTAL - ALL ITEMS		212,443			
ADDITIONAL ANALYSIS OF LARCENY AND MOTOR VEHICLE THEFT - 6x. NATURE OF LARCENIES UNDER ITEM 6 (POCKET- PICKING)	0	b) 0		·	
PURSE-SNATCHING	(				
SHOPLIFTING		1 9			
FROM MOTOR VEHICLES (except e)		0 0			
MOTOR VEHICLE PARTS AND ACCESSORIES					



1

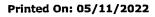
Page 2 of 2

### Beginning Date: 01/01/2019

### Ending Date: 12/31/2019

Classification of Offenses	Actual Offenses	Value of Property
BICYCLES	0	0
FROM BUILDING (except c and h)	2	255
FROM ANY COIN-OPERATED MACHINES (parking meters, etc.)	0	0
ALL OTHER	2	560
TOTAL LARCENIES (Same as Item 6)	5	824
MOTOR VEHICLES RECOVERED (STOLEN LOCALLY AND RECOVERED LOCALLY )	0	
STOLEN LOCALLY AND RECOVERED BY OTHER JURISDICTIONS	4	
TOTAL LOCALLY STOLEN MOTOR VEHICLES RECOVERED	4	
STOLEN IN OTHER JURISDICTIONS AND RECOVERED LOCALLY	1	

Grand Totals for 'Property Stolen by Type and Value' and 'Property Stolen by Classification' may not match due to NIBRS conversion specification set by the FBI.





Ending Date: 12/31/2020

Page 1 of 2

## **Supplement Return A**

#### Agency: PEAPACK-GLADSTONE PD

Beginning Date: 01/01/2020

	Actual et	Value of	Type of Property	Stolen	Recovered
Classification of Offenses	Offenses	Property	Currency, Notes, Etc.	23,340	0
MANSLAUGHTER	0		Jewelry and Precious Metals	650	0
RAPE	0	0			
ROBBERY - HIGHWAY (streets, alleys, etc.)	0	0	Clothing and Furs	0	0
COMMERCIAL HOUSE (except c, d, and f)	0	0	Locally Stolen Motor Vehicles	75,000	51,945
GAS OR SERVICE STATION	0	0	Office Equipment	100	0
CONVENIENCE STORE	0	0	Televisions, Radios, Stereos, Etc.	- 0	0
RESIDENCE	0	0	Firearms	0	0
BANK	0	0	Household Goods	50	0
MISCELLANEOUS	0	0			-
TOTAL ROBBERY	. 0	0	Consumable Goods	0	0
BURGLARY - BREAKING OR ENTERING -	0	0	Livestock	0	0
RESIDENCE (dwelling) NIGHT (6 p.m 6 a.m.)			Miscellaneous	1,880	0
DAY (6 a.m 6 p.m.)	C	0	TOTAL	101,020	51,945
UNKNOWN	C	0			
NON-RESIDENCE (store, office, etc.) NIGHT (6 p.m 6 a.m.)	7	0			
DAY (6 a.m 6 p.m.)	C	0			
UNKNOWN	C	0			
TOTAL BURGLARY	7	0			
LARCENY - THEFT (Except Motor Vehicle Theft) - \$200 AND OVER	e	25,400			
\$50 TO \$199	5	580			
UNDER \$50	2	2 40			
TOTAL LARCENY (Same as Item 6x)	13	26,020			
MOTOR VEHICLE THEFT (Include Alleged Joy Ride)		75,000			
GRAND TOTAL - ALL ITEMS		101,020			
ADDITIONAL ANALYSIS OF LARCENY AND MOTOR VEHICLE THEFT - 6x. NATURE OF LARCENIES UNDER ITEM 6 (POCKET- PICKING)		) 0			
PURSE-SNATCHING	(	0			
SHOPLIFTING	· ·	1 950			
FROM MOTOR VEHICLES (except e)		2 3,300	1		
MOTOR VEHICLE PARTS AND	1 0				



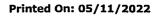
## Beginning Date: 01/01/2020

### Ending Date: 12/31/2020

Page 2 of 2

Classification of Offenses		Valuerof Property
BICYCLES	0	0
FROM BUILDING (except c and h)	4	20,940
FROM ANY COIN-OPERATED MACHINES (parking meters, etc.)	0	0
ALL OTHER	6	830
TOTAL LARCENIES (Same as Item 6)	13	26,020
MOTOR VEHICLES RECOVERED (STOLEN LOCALLY AND RECOVERED LOCALLY )	0	
STOLEN LOCALLY AND RECOVERED BY OTHER JURISDICTIONS	1	
TOTAL LOCALLY STOLEN MOTOR VEHICLES RECOVERED	1 1	
STOLEN IN OTHER JURISDICTIONS AND RECOVERED LOCALLY	1	

Grand Totals for 'Property Stolen by Type and Value' and 'Property Stolen by Classification' may not match due to NIBRS conversion specification set by the FBI.





Ending Date: 12/31/2021

Page 1 of 2

## Supplement Return A

#### Agency: PEAPACK-GLADSTONE PD

Beginning Date: 01/01/2021

The second se		a second control over more than the	ENGLARMENT AND	14.78.00.45705.9550 Starter	ANTERS POSTACORS IN THE
Classification of Offenses	Actual Offenses	Value of Property	Type of Property	Stolen	Recovered
MURDER AND NONNEGLIGENT MANSLAUGHTER	0	0	Currency, Notes, Etc.	24,420	0
RAPE	0	0	Jewelry and Precious Metals	10,400	0
ROBBERY - HIGHWAY (streets, alleys, etc.)	0	0	Clothing and Furs	0	0
COMMERCIAL HOUSE (except c, d, and f)	0	0	Locally Stolen Motor Vehicles	32,500	25,000
GAS OR SERVICE STATION	0	0	Office Equipment	0	0
CONVENIENCE STORE	0	0	Televisions, Radios, Stereos, Etc.	0	0
RESIDENCE	0	0	Firearms	0	0
BANK	0	0	Household Goods	1,530	0
MISCELLANEOUS	1	1,530			
TOTAL ROBBERY	1	1,530	Consumable Goods	379	0
BURGLARY - BREAKING OR ENTERING -	0	0	Livestock	0	0
RESIDENCE (dwelling) NIGHT (6 p.m 6 a.m.)			Miscellaneous	6,380	46
DAY (6 a.m 6 p.m.)	1	0	TOTAL	75,609	25,046
UNKNOWN	0	0	L		
NON-RESIDENCE (store, office, etc.) NIGHT (6 p.m 6 a.m.)	2	0			
DAY (6 a.m 6 p.m.)	6	0			
UNKNOWN	0	0			
TOTAL BURGLARY	9	0			
LARCENY - THEFT (Except Motor Vehicle Theft) - \$200 AND OVER	12	41,039			
\$50 TO \$199	4	445			
UNDER \$50	4	95			
TOTAL LARCENY (Same as Item 6x)	20	41,579			
MOTOR VEHICLE THEFT (Include Alleged Joy Ride)	. 3	32,500			
GRAND TOTAL - ALL ITEMS		75,609			
ADDITIONAL ANALYSIS OF LARCENY AND MOTOR VEHICLE THEFT - 6x. NATURE OF LARCENIES UNDER ITEM 6 (POCKET- PICKING)	c	) 0			
PURSE-SNATCHING	0	0	]		
SHOPLIFTING	C	0 0			
FROM MOTOR VEHICLES (except e)	7	4,940			
MOTOR VEHICLE PARTS AND ACCESSORIES	(	0	]		



Page 2 of 2

### Beginning Date: 01/01/2021

### Ending Date: 12/31/2021

Classification of Offenses	Actual Offenses	Value of Property
BICYCLES	0	0
FROM BUILDING (except c and h)	4	10,727
FROM ANY COIN-OPERATED MACHINES (parking meters, etc.)	0	0
ALL OTHER	9	25,912
TOTAL LARCENIES (Same as Item 6)	20	41,579
MOTOR VEHICLES RECOVERED (STOLEN LOCALLY AND RECOVERED LOCALLY )	0	
STOLEN LOCALLY AND RECOVERED BY OTHER JURISDICTIONS	1	
TOTAL LOCALLY STOLEN MOTOR VEHICLES RECOVERED	1	
STOLEN IN OTHER JURISDICTIONS AND RECOVERED LOCALLY	1	

Grand Totals for 'Property Stolen by Type and Value' and 'Property Stolen by Classification' may not match due to NIBRS conversion specification set by the FBI.



Ending Date: 05/31/2022

Page 1 of 2

## **Supplement Return A**

### Agency: PEAPACK-GLADSTONE PD

Beginning Date: 01/01/2022

	Actual	Value of	Type of Property	Stolen	Recovered
Classification of Offenses	onenses 0	Property 0	Currency, Notes, Etc.	20,462	200
MANSLAUGHTER			Jewelry and Precious Metals	0	0
RAPE	0		Clothing and Furs	0	. 0
ROBBERY - HIGHWAY (streets, alleys, etc.)	0				
COMMERCIAL HOUSE (except c, d, and f)	0	0	Locally Stolen Motor Vehicles	0	0
GAS OR SERVICE STATION	0	0	Office Equipment	0	0
CONVENIENCE STORE	0	0	Televisions, Radios, Stereos, Etc.	0	0
RESIDENCE	0	0	Firearms	0	0
BANK	0	0	Household Goods	0	0
MISCELLANEOUS	0	0			
TOTAL ROBBERY	0	0	Consumable Goods	0	0
BURGLARY - BREAKING OR ENTERING -	0	0	Livestock	0	0
RESIDENCE (dwelling) NIGHT (6 p.m 6 a.m.)			Miscellaneous	24,514	0
DAY (6 a.m 6 p.m.)	1	0	TOTAL	44,976	200
UNKNOWN	1	0			<u> </u>
NON-RESIDENCE (store, office, etc.) NIGHT (6 p.m 6 a.m.)	C	0			
DAY (6 a.m 6 p.m.)	2	0			
UNKNOWN	1	0			
TOTAL BURGLARY	ŧ	0			
LARCENY - THEFT (Except Motor Vehicle Theft) - \$200 AND OVER	8	44,777			
\$50 TO \$199	1	199			
UNDER \$50	(	0			
TOTAL LARCENY (Same as Item 6x)	S S S S S S S S S S S S S S S S S S S	44,976			
MOTOR VEHICLE THEFT (Include Alleged Joy Ride)	(	0			
GRAND TOTAL - ALL ITEMS		44,976			
ADDITIONAL ANALYSIS OF LARCENY AND MOTOR VEHICLE THEFT - 6x. NATURE OF LARCENIES UNDER ITEM 6 (POCKET- PICKING)	(	) 0			
PURSE-SNATCHING	(				
SHOPLIFTING	(				
FROM MOTOR VEHICLES (except e)	1 :	2 684	•		
MOTOR VEHICLE PARTS AND ACCESSORIES	(				



### Page 2 of 2

## Beginning Date: 01/01/2022

Ending Date: 05/3	1/2022
-------------------	--------

Classification of Offenses	Actual Offenses	S C THE REAL PROPERTY OF THE PARTY OF
BICYCLES	0	0
FROM BUILDING (except c and h)	1	24,130
FROM ANY COIN-OPERATED MACHINES (parking meters, etc.)	0	0
ALL OTHER	6	20,162
TOTAL LARCENIES (Same as Item 6)	9	44,976
MOTOR VEHICLES RECOVERED (STOLEN LOCALLY AND RECOVERED LOCALLY )	0	
STOLEN LOCALLY AND RECOVERED BY OTHER JURISDICTIONS	0	
TOTAL LOCALLY STOLEN MOTOR VEHICLES RECOVERED	e adria construction (* 10) Transformation (* 10)	
STOLEN IN OTHER JURISDICTIONS AND RECOVERED LOCALLY	0	

Grand Totals for 'Property Stolen by Type and Value' and 'Property Stolen by Classification' may not match due to NIBRS conversion specification set by the FBI.

2012-2021	Hour of the	e Day																							
Incident Type Groups	0:00:00	1:00:00	2:00:00	3:00:00	4:00:00	5:00:00	6:00:00	7:00:00	8:00:00	9:00:00	10:00:00	11:00:00	12:00:00	13:00:00	14:00:00	15:00:00	16:00:00	17:00:00	<u>18:00:00</u>	19:00:00	20:00:00	21:00:00	22:00:00	23:00:00	<u>Totals</u>
911 CALLS	18	12	8	18	12	4	9	19	31	48	53	71	46	58	51	51	47	47	38	37	32	41	33	38	822 / 1%
ADMIN	109	70	48	79	76	55	61	91	145	201	240	198	129	223	250	237	198	146	137	124	107	101	116	73	3214 / 3%
ALARM	31	53	36	30	37	41	60	85	136	105	98	97	87	84	80	95	91	72	91	70	53	54	41	43	1670 / 1%
ALCOHOL	0	0	1	0	0	0	0	0	0	0	0	0	0	0	0	0	0	0	0	0	0	0	1	0	2 / 0%
ANIMAL	22	9	7	9	10	13	40	99	108	91	84	87	80	91	96	81	93	94	83	72	54	39	32	20	1414 / 1%
<u>ARREST</u>	11	6	5	4	2	2	0	3	2	6	7	6	8	9	7	4	6	7	17	8	10	6	14	5	155 / 0%
ASSAULT	0	0	0	1	0	0	0	1	0	0	1	0	1	0	1	0	1	1	0	0	0	1	0	0	8 / 0%
<u>BURGLARY</u>	3	0	1	1	0	1	2	2	7	7	4	4	5	8	6	4	5	2	6	5	2	3	2	2	82 / 0%
<u>DEATHS</u>	0	0	0	0	0	0	0	0	0	2	0	0	2	0	0	0	0	0	1	0	0	0	0	1	6 / 0%
DISORD CONDCT	4	2	3	5	1	1	0	8	6	20	21	18	18	21	24	18	20	21	20	17	23	16	9	5	301 / 0%
<u>DISTURBANCE</u>	23	16	8	4	4	2	4	9	4	2	7	10	12	9	14	25	26	17	19	24	19	38	35	29	360 / 0%
<u>DRUGS</u>	0	0	0	0	0	0	0	0	0	0	0	0	0	1	2	0	2	0	3	0	2	0	0	1	11 / 0%
EMS	36	26	38	33	25	24	37	49	54	82	82	96	92	106	100	91	80	73	85	89	66	80	50	48	1542 / 1%
<u>FAMILY</u>	3	6	1	6	1	2	2	3	4	2	6	8	12	5	14	11	14	14	17	11	15	14	17	14	202 / 0%
<u>FIRE</u>	18	19	15	13	14	25	25	56	68	93	100	82	75	82	90	82	107	79	77	80	75	41	41	32	1389 / 1%
<u>FIRE MARSHAL</u>	0	0	0	0	0	0	0	0	0	0	0	0	0	0	0	0	0	0	0	0	0	0	0	0	0 / 0%
FRAUD	0	0	0	0	0	0	2	0	5	4	9	3	7	11	11	15	7	3	2	0	1	0	1	1	82 / 0%
<u>GENERAL ASSIST</u>	2104	2157	2079	2155	1883	867	1029	1801	1993	2052	2071	1947	1150	1429	1945	2225	1933	1000	1110	1710	1448	1448	1685	1940	41161 / 36%
<u>KIDNAP</u>	0	0	0	0	0	0	0	0	0	0	0	0	0	0	0	0	0	0	0	0	0	0	0	0	0 / 0%
LOST & FOUND	4	6	1	1	4	1	1	4	7	17	21	21	17	21	20	20	15	30	20	14	14	8	4	6	277 / 0%
NOTIFICATION	3	8	8	5	6	5	8	19	35	32	17	26	15	19	25	27	17	20	12	11	16	16	19	9	378 / 0%
<u>OEM</u>	0	0	0	1	0	0	0	0	0	0	0	0	0	0	0	1	0	1	0	0	0	2	0	1	6 / 0%
OTHER	70	35	44	35	46	20	51	447	340	163	180	229	124	141	180	199	213	108	103	103	97	74	80	85	3167 / 3%
PATROL DUTIES	188	156	43	<del>9</del> 9	320	298	12	8	5	8	9	24	21	29	58	119	245	141	29	45	61	33	41	105	2097 / 2%
POLLUTE	0	1	0	1	0	0	2	1	4	3	4	12	2	2	12	10	3	3	4	2	0	0	1	1	68 / 0%
PROP DAMAGE	1	1	0	1	0	1	7	11	16	14	17	12	13	14	13	14	16	6	3	6	5	5	2	1	179 / 0%
ROBBERY	0	0	0	0	0	0	0	0	0	0	0	0	0	2	0	0	0	0	0	1	0	0	0	0	3 / 0%
<u>SERVICE</u>	7	7	5	2	3	1	0	4	3	12	15	11	4	7	16	8	18	13	11	8	12	13	14	3	197 / 0%
<u>SEX</u>	0	0	0	0	0	0	0	0	0	0	0	0	0	0	0	1	1	0	0	0	1	0	0	0	3 / 0%
<u>SUSPICIOUS</u>	36	16	20	14	14	11	8	18	26	31	43	40	44	38	50	57	56	37	49	45	51	64	72	58	898 / 1%
<u>THEFT</u>	1	0	0	1	0	0	2	6	9	18	18	19	24	13	20	26	16	19	9	6	5	5	4	2	223 / 0%
<u>TRAFFIC</u>	1690	970	658	618	786	495	1290	2926	2840	2532	2417	2336	1500	1750	2699	3566	3503	2037	2404	4116	3153	3474	3560	3013	54333 / 48%
<u>WEAPONS</u>	3	1	1	0	0	0	0	1	1	0	3	4	2	2	3	7	1	3	8	3	5	0	4	0	52 / 0%
<u>Totals</u>	4385 / 4%	3577 / 3%	3030 / 3%	3136 / 3%	3244 / 3%	1869 / 2%	2652 / 2%	5671 / 5%	5849 / 5%	5545 / 5%	5527 / 5%	5361 / 5%	3490 / 3%	4175 / 4%	5787 / 5%	6994 / 6%	6734 / 6%	3994 / 3%	4358 / 4%	6607 / 6%	5327 / 5%	5576 / 5%	5878 / 5%	5536 / 5%	114302 / 100%

, ,

2012	Hour of th	e Day											<u>.</u>												
Incident Type Groups	<u>0:00:00</u>	<u>1:00:00</u>	<u>2:00:00</u>	<u>3:00:00</u>	<u>4:00:00</u>	<u>5:00:00</u>	<u>6:00:00</u>	<u>7:00:00</u>	<u>8:00:00</u>	<u>9:00:00</u>	<u>10:00:00</u>	<u>11:00:00</u>	<u>12:00:00</u>	13:00:00	14:00:00	<u>15:00:00</u>	16:00:00	17:00:00	<u>18:00:00</u>	<u>19:00:00</u>	<u>20:00:00</u>	<u>21:00:00</u>	22:00:00	23:00:00	<u>Totals</u>
<u>911 CALLS</u>	0	0	0	0	0	0	1	1	7	4	4	9	4	8	4	4	8	3	4	4	2	1	3	1	72 / 1%
<u>ADMIN</u>	6	3	0	5	3	3	0	0	4	6	11	6	11	8	11	8	11	5	6	5	7	3	1	1	124 / 1%
ALARM	2	7	6	3	7	7	5	2	11	16	12	10	8	8	8	10	12	7	10	10	6	4	8	5	184 / 2%
ALCOHOL	0	0	0	0	0	0	0	0	0	0	0	0	0	0	0	0	0	0	0	0	0	0	0	0	0 / 0%
ANIMAL	3	1	0	0	2	4	4	7	10	8	8	9	14	11	14	3	16	3	3	11	8	4	3	3	149 / 1%
ARREST	1	1	1	1	0	0	0	0	0	0	0	1	1	1	1	0	0	0	0	1	0	0	2	0	11 / 0%
ASSAULT	0	0	0	0	0	0	0	1	0	0	0	0	0	0	0	0	0	1	0	0	0	0	0	0	2 / 0%
<u>BURGLARY</u>	0	0	0	0	0	0	0	0	1	0	0	0	0	1	0	0	0	0	1	1	0	0	0	0	4 / 0%
DEATHS	0	0	0	0	0	0	0	0	0	0	0	0	0	0	0	0	0	0	0	0	0	0	0	0	0 / 0%
DISORD CONDCT	0	1	0	2	0	0	0	0	1	2	3	2	1	3	3	2	1	3	3	1	2	2	2	0	34 / 0%
DISTURBANCE	8	3	1	0	0	0	0	4	0	1	1	1	1	0	2	0	3	0	3	3	1	2	3	2	39 / 0%
<u>DRUGS</u>	0	0	0	0	0	0	0	0	0	0	0	0	0	0	0	0	0	0	1	0	0	0	0	0	1/0%
<u>EMS</u>	0	2	3	0	3	3	2	3	2	6	3	7	10	4	5	7.	4	9	6	13	6	8	3	4	113 / 1%
<u>FAMILY</u>	0	0	0	2	0	0	1	0	0	0	0	1	1	0	1	1	4	1	4	1	1	1	0	1	20 / 0%
FIRE	1	1	1	0	2	2	0	8	12	11	14	6	7	7	10	5	13	10	8	8	4	5	6	1	142 / 1%
FIRE MARSHAL	0	0	0	0	0	0	0	0	0	0	0	0	0	0	0	0	0	0	0	0	0	0	0	0	0 / 0%
FRAUD	0	0	0	0	0	0	1	0	0	0	0	0	2	2	2	0	1	0	0	0	0	0	0	0	8 / 0%
<u>GENERAL ASSIST</u>	185	225	199	175	191	160	77	141	159	227	149	158	101	161	178	217	195	97	79	138	130	85	120	125	3672 / 33%
<u>KIDNAP</u>	0	0	0	0	0	0	0	0	0	0	0	0	0	0	0	0	0	0	0	0	0	0	0	0	0 / 0%
LOST & FOUND	0	2	0	0	0	0	0	0	0	2	0	4	1	3	3	3	1	2	2	4	1	0	0	0	28 / 0%
NOTIFICATION	1	0	1	0	1	0	1	0	2	2	3	3	2	2	1	4	2	1	0	0	1	0	3	0	30 / 0%
<u>OEM</u>	0	0	0	0	0	0	0	0	0	0	0	0	0	0	0	0	0	0	0	0	0	0	0	0	0 / 0%
<u>OTHER</u>	4	0	5	10	8	3	5	77	55	13	23	43	28	14	23	23	29	15	13	10	11	5	9	7	433 / 4%
PATROL DUTIES	0	0	0	0	0	0	0	0	0	0	0	0	0	0	0	0	0	0	0	0	0	0	0	0	0 / 0%
POLLUTE	0	0	0	0	0	0	0	0	1	0	0	3	0	0	1	1	0	0	0	0	0	0	0	0	6 / 0%
PROP DAMAGE	0	1	0	0	0	. 1	0	2	1	0	0	0	2	0	1	3	0	2	1	1	0	0	0	0	15 / 0%
ROBBERY	0	0	0	0	0	0	0	0	0	0	0	0	0	0	0	0	0	0	0	0	0	0	0	0	0 / 0%
<u>SERVICE</u>	0	0	0	0	0	0	0	1	0	0	0	0	1	0	5	1	3	2	2	0	1	2	2	0	20 / 0%
<u>SEX</u>	0	0	0	0	0	0	0	0	0	0	0	0	0	0	0	0	0	0	0	0	0	0	0	0	0 / 0%
SUSPICIOUS	2	2	4	0	0	1	0	0	6	3	4	2	5	3	3	5	8	2	4	4	10	8	10	7	93 / 1%
THEFT	0	0	0	0	0	0	0	1	0	1	4	2	2	2	3	1	0	0	1	0	0	0	1	0	18 / 0%
<u>TRAFFIC</u>	154	57	78	68	126	122	43	169	226	204	239	239	177	216	367	431	511	347	188	427	358	289	341	381	5758 / 52%
<u>WEAPONS</u>	0	0	0	0	0	0	0	0	0	0	0	0	0	0	0	1	0	2	1	0	0	0	1	0	5 / 0%
<u>Totals</u>	367 / 3%	306 / 3%	299 / 3%	266 / 2%	343 / 3%	306 / 3%	140 / 1%	417 / 4%	498 / 5%	506 / 5%	478 / 4%	506 / 5%	379 / 3%	454 / 4%	646 / 6%	730 / 7%	822 / 7%	512 / 5%	340 / 3%	642 / 6%	549 / 5%	419 / 4%	518 / 5%	538 / 5%	10981 / 100%

t

×

2013	Hour of th	ne Day																							
Incident Type Groups	<u>0:00:00</u>	<u>1:00:00</u>	<u>2:00:00</u>	<u>3:00:00</u>	<u>4:00:00</u>	<u>5:00:00</u>	<u>6:00:00</u>	<u>7:00:00</u>	<u>8:00:00</u>	<u>9:00:00</u>	<u>10:00:00</u>	<u>11:00:00</u>	12:00:00	13:00:00	<u>14:00:00</u>	15:00:00	16:00:00	17:00:00	18:00:00	<u>19:00:00</u>	20:00:00	21:00:00	22:00:00	<u>23:00:00</u>	<u>Totals</u>
911 CALLS	0	0	1	0	0	0	0	0	3	8	4	4	5	4	3	2	4	5	1	3	4	2	1	0	54 / 0%
ADMIN	7	0	4	0	5	3	4	4	9	4	14	9	10	17	11	17	12	10	9	7	5	7	3	4	175 / 1%
ALARM	4	12	5	4	2	4	8	12	10	7	14	15	11	7	14	7	6	10	9	11	8	5	2	3	190 / 2%
<u>ALCOHOL</u>	0	0	0	0	0	0	0	0	0	0	0	0	0	0	0	0	0	0	0	0	0	0	0	0	0 / 0%
ANIMAL	0	0	1	0	0	3	4	16	12	15	11	9	7	9	11	8	6	11	9	6	5	2	2	1	148 / 1%
<u>ARREST</u>	1	1	2	1	0	0	0	0	0	2	0	0	1	2	0	0	0	1	2	1	0	0	2	. 0	16 / 0%
ASSAULT	0	0	0	0	0	0	0	0	0	0	0	0	0	0	0	0	0	0	0	0	0	0	0	0	0 / 0%
BURGLARY	0	0	0	0	0	0	0	0	1	0	0	0	0	0	2	1	0	0	0	1	0	0	0	0	5 / 0%
<u>DEATHS</u>	0	0	0	0	0	0	0	0	0	0	0	0	0	0	0	0	0	0	0	0	0	0	0	0	0 / 0%
DISORD CONDCT	0	0	0	2	0	0	. 0	1	2	2	1	1	2	3	3	2	6	1	4	0	1	2	1	1	35 / 0%
DISTURBANCE	5	1	1	1	1	1	0	0	0	0	1	1	3	2	0	2	1	2	2	1	1	7	9	6	48 / 0%
<u>DRUGS</u>	0	0	0	0	0	0	0	0	0	0	0	0	0	0	0	0	0	0	1	0	0	0	0	0	1 / 0%
EMS	5	4	4	7	0	3	4	8	2	11	11	17	9	7	15	6	7	8	16	12	4	4	9	2	175 / 1%
<u>FAMILY</u>	0	0	0	0	1	0	0	0	0	0	2	1	2	2	0	2	3	2	1	1	1	0	5	4	27 / 0%
<u>FIRE</u>	0	3	1	1	2	0	0	2	3	8	10	9	7	4	6	7	14	6	7	8	8	4	3	2	115 / 1%
<u>FIRE MARSHAL</u>	0	0	0	0	0	0	0	0	0	0	0	0	0	0	0	0	0	0	0	0	0	0	0	0	0 / 0%
<u>FRAUD</u>	0	0	0	0	0	0	0	0	0	0	0	0	0	1	1	0	0	0	0	0	0	0	0	0	2 / 0%
GENERAL ASSIST	163	243	226	240	203	184	86	196	254	275	278	241	168	183	231	245	246	125	95	174	180	137	166	180	4719 / 40%
<u>KIDNAP</u>	0	0	0	0	0	0	0	0	0	0	0	0	0	0	0	0	0	0	0	0	0	0	0	0	0 / 0%
LOST & FOUND	0	0	0	0	0	0	0	1	2	1	0	2	0	3	2	1	1	0	2	2	3	0	1	0	21 / 0%
NOTIFICATION	0	1	0	0	2	1	2	1	6	4	2	3	1	1	3	3	2	2	1	1	0	3	1	0	40 / 0%
<u>OEM</u>	0	0	0	0	0	0	0	0	0	0	0	0	0	0	0	0	0	0	0	0	0 .	0	0	0	0 / 0%
<u>OTHER</u>	6	2	2	2	11	1	2	74	78	20	21	30	13	13	26	21	50	15	8	8	12	14	7	10	446 / 4%
PATROL DUTIES	0	0	0	0	0	0	0	0	0	0	0	0	0	0	0	0	0	0	0	0	0	0	0	0	0 / 0%
POLLUTE	0	0	0	0	0	0	0	1	1	0	1	1	0	0	2	3	1	1	1	1	0	0_	1	0	14 / 0%
PROP DAMAGE	0	0	0	1	0	0	4	2	6	5	4	1	1	2	2	1	3	1	0	0	2	1	0	0	36 / 0%
ROBBERY	0	0	0	0	0	0	0	0	0	0	0	0	0	0	0	0	0	0	0	1	0	0	0	0	1/0%
<u>SERVICE</u>	0	3	1	1	0	0	0	0	0	2	4	0	0	0	1	1	0	0	1	1	2	4	1	1	23 / 0%
<u>SEX</u>	0	0	0	0	0	0	0	0	0	0	0	0	0	0	0	0	0	0	0	0	0	0	0	0	0 / 0%
<u>SUSPICIOUS</u>	2	3	0	1	1	1	1	2	2	6	3	4	4	7	5	7	3	3	5	5	6	12	7	7	97 / 1%
THEFT	0	0	0	1	0	0	0	0	2	5	4	5	3	2	0	3	4	1	2	0	1	0	0	0	33 / 0%
TRAFFIC	175	102	73	94	113	117	70	174	184	223	220	227	160	198	316	367	358	222	163	381	322	327	380	333	5299 / 45%
WEAPONS	0	0	0	0	0	0	0	0	0	0	0	0	0	0	0	1	1	1	0	2	0	0	0	0	5 / 0%
<u>Totals</u>	368 / 3%	375 / 3%	321 / 3%	356 / 3%	341 / 3%	318 / 3%	185 / 2%	494 / 4%	577 / 5%	598 / 5%	605 / 5%	580 / 5%	407 / 3%	467 / 4%	654 / 6%	707 / 6%	728 / 6%	427 / 4%	339 / 3%	627 / 5%	565 / 5%	531 / 5%	601 / 5%	554 / 5%	11725 / 100%

, ,

2014	Hour of th	ne Day																							
Incident Type Groups	<u>0:00:00</u>	<u>1:00:00</u>	2:00:00	<u>3:00:00</u>	4:00:00	<u>5:00:00</u>	<u>6:00:00</u>	<u>7:00:00</u>	<u>8:00:00</u>	<u>9:00:00</u>	<u>10:00:00</u>	<u>11:00:00</u>	12:00:00	13:00:00	14:00:00	15:00:00	<u>16:00:00</u>	<u>17:00:00</u>	<u>18:00:00</u>	<u>19:00:00</u>	20:00:00	<u>21:00:00</u>	22:00:00	<u>23:00:00</u>	<u>Totals</u>
911 CALLS	1	0	1	2	0	1	0	2	2	3	11	11	8	6	11	4	8	6	4	2	3	2	2	2	92 / 1%
ADMIN	2	0	2	4	3	2	7	9	20	24	16	14	7	22	18	21	8	11	8	13	8	3	5	8	235 / 2%
ALARM	5	2	1	3	1	4	4	9	14	8	13	11	12	7	6	12	15	5	11	3	2	7.	4	3	162 / 1%
<u>ALCOHOL</u>	0	0	0	0	0	0	0	0	0	0	0	0	0	~ <b>0</b>	0	0	0	0	0	0	0	0	0	0	0 / 0%
<u>ANIMAL</u>	4	1	1	1	1	1	2	10	16	12	11	12	8	16	12	10	9	11	10	7	8	1	5	1	170 / 1%
ARREST	1	0	0	1	0	0	0	0	1	1	0	0	0	1	0	0	0	1	0	0	1	0	1	1	9 / 0%
ASSAULT	0	0	0	0	0	0	0	0	0	0	0	0	0	0	0	0	0	0	0	0	0	1	0	0	1/0%
BURGLARY	1	0	0	0	0	0	0	0	1	1	0	0	2	0	0	0	0	1	1	0	0	0	0	0	7 / 0%
<u>DEATHS</u>	0	0	0	0	0	0	0	0	0	0	0	0	0	0	0	0	0	0	1	0	0	0	0	0	1/0%
DISORD CONDCT	1	0	0	0	0	0	0	1	0	0	2	0	1	1	1	3	2	1	2	0	2	0	1	0	18 / 0%
DISTURBANCE	3	3	0	1	0	0	1	0	0	0	0	0	0	0	1	3	2	1	2	1	4	1	0	4	27 / 0%
DRUGS	0	0	0	0	0	0	0	0	0	0	0	0	0	0	1	0	0	0	0	0	0	0	0	0	1/0%
<u>EMS</u>	5	4	7	1	3	0	5	6	8	5	14	15	11	15	11	11	4	10	8	8	6	14	5	3	179 / 2%
<u>FAMILY</u>	1	0	0	0	0	0	0	0	1	1	0	3	1	2	3	2	2	0	0	0	2	1	1	0	20 / 0%
<u>FIRE</u>	2	1	1	2	2	3	5	5	4	11	10	10	6	11	11	11	8	8	3	5	3	5	5	1	133 / 1%
<u>FIRE MARSHAL</u>	0	0	0	0	0	0	0	0	0	0	0	0	0	0	0	0	0	0	0	0	0	0	0	0	0 / 0%
FRAUD	0	0	0	0	0	0	0	0	0	1	2	0	1	2	3	2	1	0	0	0	0	0	0	0	12 / 0%
GENERAL ASSIST	215	241	238	231	211	148	82	190	188	190	265	248	133	164	244	240	258	114	80	200	175	137	144	175	4511 / 39%
<u>KIDNAP</u>	0	0	0	0	0	0	0	0	0	0	0	0	0	0	0	0	0	0	0	0	0	0	0	0	0 / 0%
LOST & FOUND	0	0	0	0	1	0	0	0	0	2	3	3	0	0	2	2	4	1	2	2	1	1	0	1	25 / 0%
NOTIFICATION	0	1	1	1	0	0	0	2	4	2	4	3	0	5	5	4	1	3	4	1	2	6	2	0	51 / 0%
<u>OEM</u>	0	0	0	0	0	0	0	0	0	0	0	0	0	0	0	0	0	0	0	0	0	0	0	0	0 / 0%
<u>OTHER</u>	2	0	6	3	6	4	4	59	60	23	19	27	10	12	27	21	30	9	10	13	11	7	9	10	382 / 3%
PATROL DUTIES	0	0	0	0	0	0	0	0	0	0	0	0	0	0	0	0	0	0	0	0	0	0	0	0	0 / 0%
POLLUTE	0	0	0	0	0	0	0	0	1	1	2	1	0	0	1	0	0	0	0	0	0	0	0	0	6 / 0%
PROP DAMAGE	1	0	0	0	0	0	0	1	1	0	2	2	1	3	0	1	2	0	0	3	2	2	0	1	22 / 0%
ROBBERY	0	0	0	0	0	0	0	0	0	0	0	0	0	0	0	0	0	0	0	0	0	0	0	0	0 / 0%
SERVICE	0	0	0	0	0	0	0	1	1	3	0	2	1	3	0	0	2	0	1	0	2	2	2	0	20 / 0%
<u>SEX</u>	0	0	0	0	0	0	0	0	0	0	0	0	0	0	0	0	1	0	0	0	0	0	0	0	1/0%
<u>SUSPICIOUS</u>	4	0	0	3	0	1	0	2	6	2	8	3	6	3	5	7	4	5	4	2	9	11	6	6	97 / 1%
THEFT	0	0	0	0	0	0	0	0	2	0	0	1	2	1	2	5	0	1	0	1	0	0	0	0	15 / 0%
<u>TRAFFIC</u>	164	119	84	91	131	101	156	326	256	224	248	286	156	157	305	351	339	190	190	346	260	290	390	313	5473 / 47%
<u>WEAPONS</u>	0	0	0	0	0	0	0	0	0	0	0	0	0	0	1	0	0	0	3	0	1	0	0	0	5 / 0%
<u>Totals</u>	412 / 4%	372 / 3%	342 / 3%	344 / 3%	359 / 3%	265 / 2%	266 / 2%	623 / 5%	586 / 5%	514 / 4%	630 / 5%	652 / 6%	366 / 3%	431 / 4%	670 / 6%	710 / 6%	700 / 6%	378 / 3%	344 / 3%	607 / 5%	502 / 4%	491 / 4%	582 / 5%	529 / 5%	11675 / 100%

,

2015	Hour of th	e Day																							
Incident Type Groups	0:00:00	1:00:00	<u>2:00:00</u>	<u>3:00:00</u>	<u>4:00:00</u>	5:00:00	<u>6:00:00</u>	7:00:00	<u>8:00:00</u>	<u>9:00:00</u>	<u>10:00:00</u>	11:00:00	12:00:00	13:00:00	14:00:00	15:00:00	16:00:00	17:00:00	18:00:00	19:00:00	20:00:00	<u>21:00:00</u>	22:00:00	23:00:00	Totals
911 CALLS	3	2	1	2	1	0	0	2	3	6	5	9	6	5	5	7	5	5	4	9	1	2	0	1	84 / 1%
ADMIN	5	1	0	3	3	1	6	10	10	17	33	26	14	24	27	17	22	13	9	4	6	2	5	3	261 / 2%
ALARM	5	3	1	1	3	5	10	6	9	12	12	8	2	6	6	18	10	4	5	8	6	4	1	3	148 / 1%
ALCOHOL	0	0	0	0	0	0	0	0	0	0	0	0	0	0	0	0	0	0	0	0	0	0	0	0	0 / 0%
ANIMAL	3	0	0	0	3	0	6	9	14	6	10	13	8	10	6	10	11	9	10	9	5	4	5	3	154 / 1%
ARREST	1	1	0	0	0	0	0	0	1	0	0	1	0	1	2	0	1	0	1	1	1	1	1	0	13 / 0%
ASSAULT	0	0	0	0	0	0	0	0	0	0	0	0	0	0	1	0	0	0	0	0	0	0	0	0	1/0%
BURGLARY	1	0	0	0	0	0	0	0	0	0	0	0	0	0	0	0	0	0	1	0	0	0	1	0	3 / 0%
<u>DEATHS</u>	0	0	0	0	0	0	0	0	0	0	0	0	0	0	0	0	0	0	0	0	0	0	0	0	0 / 0%
DISORD CONDCT	0	1	0	1	0	1	0	1	1	4	1	0	3	1	2	1	0	2	1	1	2	2	0	1	26 / 0%
DISTURBANCE	1	3	2	0	1	0	0	0.	0	1	0	1	2	0	0	2	1	1	2	1	1	3	3	2	27 / 0%
<u>DRUGS</u>	0	0	0	0	0	0	0	0	0	0	0	0	0	0	1	0	1	0	0	0	0	0	0	0	2 / 0%
<u>EMS</u>	7	4	4	4	4	2	2	5	3	10	9	11	15	15	15	7	11	7	8	5	9	7	5	6	175 / 1%
FAMILY	0	0	0	0	0	0	0	0	1	0	0	0	1	0	0	1	0	0	1	0	1	2	1	0	8 / 0%
<u>FIRE</u>	1	3	1	5	0	3	4	7	9	10	7	8	10	9	4	4	13	3	10	11	12	6	4	7	151 / 1%
FIRE MARSHAL	0	0	0	0	0	0	0	0	0	0	0	0	0	0	0	0	0	0	0	0	0	0	0	0	0 / 0%
FRAUD	0	0	0	0	0	0	0	0	2	1	0	0	1	0	0	2	1	1	0	0	0	0	· 1	0	9 / 0%
GENERAL ASSIST	189	228	237	187	185	94	105	243	251	233	285	244	125	147	216	250	207	. 88	121	198	136	151	125	166	4411 / 37%
<u>KIDNAP</u>	0	0	0	0	0	0	0	0	0	0	0	0	0	0	0	0	0	0	0	0	0	0	0	0	0 / 0%
LOST & FOUND	0	0	0	0	1	0	0	2	1	3	1	1	3	2	3	1	3	3	5	1	3	1	0	0	34 / 0%
NOTIFICATION	0	1	3	0	1	1	2	1	4	2	0	3	1	2	3	3	0	4	2	2	0	2	1	2	40 / 0%
<u>OEM</u>	0	0	0	1	0	0	0	0	0	0	0	0	0	0	0	0	0	0	0	0	0	0	0	0	1/0%
<u>OTHER</u>	7	7	3	5	4	2	9	90	34	21	20	32	13	26	17	28	18	14	10	14	3	5	8	7	397 / 3%
PATROL DUTIES	0	0	0	0	0	0	0	0	0	0	0	0	0	0	0	0	0	0	0	0	0	0	0	0	0 / 0%
POLLUTE	0	0	0	1	0	0	2	0	0	0	0	0	0	1	0	0	0	1	0	0	0	0	0	0	5 / 0%
PROP DAMAGE	0	0	0	0	0	0	1	0	2	0	1	0	0	0	1	1	1	0	0	0	1	0	1	0	9 / 0%
<u>ROBBERY</u>	0	0	0	0	0	0	0	0	0	0	0	0	0	0	0	0	0	0	0	0	0	0	0	0	0 / 0%
<u>SERVICE</u>	1	1	2	1	0	0	0	1	0	1	2	1	1	0	1	0	4	1	1	0	0	1	1	0	20 / 0%
<u>SEX</u>	0	0	0	0	0	0	0	0	0	0	0	0	0	0	0	0	0	0	0	0	0	0	0	0	0 / 0%
<u>SUSPICIOUS</u>	8	1	4	4	2	2	3	2	1	3	3	6	2	2	8	2	5	2	5	4	3	6	8	4	90 / 1%
<u>THEFT</u>	0	0	0	0	0	0	0	1	1	1	2	0	2	1	2	3	1	3	1	0	1	0	0	0	19 / 0%
TRAFFIC	171	105	99	87	157	30	150	354	302	262	322	262	149	225	299	342	315	167	199	370	293	387	390	310	5747 / 49%
<u>WEAPONS</u>	0	0	0	0	0	0	0	1	0	0	1	1	0	0	1	1	0	0	1	0	0	0	0	0	6 / 0%
<u>Totals</u>	403 / 3%	361 / 3%	357 / 3%	302 / 3%	365 / 3%	141 / 1%	300 / 3%	735 / 6%	649 / 5%	593 / 5%	714 / 6%	627 / 5%	358 / 3%	477 / 4%	620 / 5%	700 / 6%	630 / 5%	328 / 3%	397 / 3%	638 / 5%	484 / 4%	586 / 5%	561 / 5%	515 / 4%	11841 / 100%

.

2016	Hour of th	e Day																							
Incident Type Groups	0:00:00	1:00:00	<u>2:00:00</u>	<u>3:00:00</u>	<u>4:00:00</u>	<u>5:00:00</u>	<u>6:00:00</u>	<u>7:00:00</u>	<u>8:00:00</u>	<u>9:00:00</u>	<u>10:00:00</u>	<u>11:00:00</u>	<u>12:00:00</u>	<u>13:00:00</u>	<u>14:00:00</u>	15:00:00	<u>16:00:00</u>	17:00:00	18:00:00	19:00:00	20:00:00	21:00:00	22:00:00	23:00:00	<u>Totals</u>
<u>911 CALLS</u>	1	2	0	1	1	0	2	2	4	5	6	7	7	7	5	3	5	5	2	4	3	3	2	7	84 / 1%
ADMIN	8	2	4	3	1	4	6	10	30	35	30	34	16	39	29	34	27	13	15	14	5	6	5	7	377 / 3%
ALARM	3	8	2	1	3	4	2	14	17	14	9	11	19	12	9	12	17	11	10	8	4	10	4	6	210 / 2%
<u>ALCOHOL</u>	0	0	0	0	0	0	0	0	0	0	0	0	0	0	0	0	0	0	0	0	0	0	0	0	0 / 0%
<u>ANIMAL</u>	2	3	1	2	2	0	5	15	12	9	6	8	9	7	12	11	11	14	6	3	7	4	6	2	157 / 1%
ARREST	1	0	2	0	0	1	0	0	0	0	1	1	2	1	3	0	1	0	0	0	0	1	1	2	17 / 0%
ASSAULT	0	0	0	0	0	0	0	0	0	0	0	0	0	0	0	0	0	0	0	0	0	0	0	0	0 / 0%
BURGLARY	0	0	0	0	0	0	2	1	0	1	0	2	2	1	0	0	0	0	1	0	0	0	1	1	12 / 0%
DEATHS	0	0	0	0	0	0	0	0	0	0	0	0	1	0	0	0	0	0	0	0	0	0	0	0	1 / 0%
DISORD CONDCT	1	0	1	0	0	0	0	1	0	3	3	4	2	2	3	3	0	4	0	3	1	4	0	2	37 / 0%
<u>DISTURBANCE</u>	1	1	1	0	1	1	1	1	2	0	2	3	2	1	0	6	3	3	3	3	2	1	4	5	47 / 0%
<u>DRUGS</u>	0	0	0	0	0	0	0	0	0	0	0	0	0	0	0	0	1	0	0	0	1	0	0	0	2 / 0%
<u>EMS</u>	4	0	6	6	2	2	3	4	10	11	8	6	8	10	9	10	13	8	7	6	7	5	4	5	154 / 1%
<u>FAMILY</u>	1	1	0	0	0	0	1	1	0	1	1	1	2	1	2	1	0	3	- 3	1	2	2	2	1	27 / 0%
<u>FIRE</u>	3	1	2	1	2	3	3	12	8	5	13	10	7	7	10	5	10	7	9	6	5	3	5	2	139 / 1%
FIRE MARSHAL	0	0	0	0	0	0	0	0	0	0	0	0	0	0	0	0	0	0	0	0	0	0	0	0	0 / 0%
FRAUD	0	0	0	0	0	0	0	0	0	0	0	1	1	0	2	0	0	0	0	0	0	0	0	0	4 / 0%
GENERAL ASSIST	213	233	222	226	233	66	135	233	276	211	214	238	141	148	235	249	187	81	123	171	118	137	151	203	4444 / 34%
KIDNAP	0	0	0	0	0	0	0	0	0	0	0	0	0	0	0	0	0	0	0	0	0	0	0	0	0 / 0%
LOST & FOUND	0	1	0	0	0	0	0	1	0	1	3	3	1	0	3	5	1	7	0	0	2	1	0	0	29 / 0%
NOTIFICATION	0	0	2	2	1	2	1	3	7	4	1	3	3	4	2	2	3	2	0	0	2	2	1	0	47 / 0%
OEM	0	0	0	0	0	0	0	0	0	0	0	0	0	0	0	1	0	0	0	0	0	0	0	1	2 / 0%
<u>OTHER</u>	15	6	9	7	4	2	6	37	26	23	24	24	16	24	16	29	13	12	14	20	11	10	11	19	378 / 3%
PATROL DUTIES	20	10	4	9	33	9	3	0	0	0	2	0	0	0	3	7	30	8	1	2	2	4	8	28	183 / 1%
POLLUTE	0	0	0	0	0	0	0	0	0	0	0	1	1	0	3	2	0	0	1	0	0	0	0	0	8 / 0%
PROP DAMAGE	0	0	0	0	0	0	1	0	1	2	4	2	1	3	4	2	2	0	0	0	0	1	0	0	23 / 0%
<u>ROBBERY</u>	0	0	0	0	0	0	0	0	0	0	0	0	0	0	0	0	0	0	0	0	0	0	0	0	0 / 0%
<u>SERVICE</u>	0	1	1	0	0	0	0	0	0	2	0	0	0	2	1	1	1	1	1	1	0	1	0	0	13 / 0%
<u>SEX</u>	0	0	0	0	0	0	0	0	0	0	0	0	0	0	0	1	0	0	0	0	0	0	0	0	1 / 0%
<u>SUSPICIOUS</u>	7	3	3	1	4	2	2	3	3	5	4	3	0	4	3	8	10	6	9	5	5	3	13	9	115 / 1%
THEFT	0	0	0	0	0	0	0	1	0	2	1	3	4	3	1	0	2	2	0	2	0	2	1	0	24 / 0%
TRAFFIC	228	118	72	87	69	32	179	315	296	270	255	288	200	183	282	386	366	186	316	490	384	499	503	337	6341 / 49%
WEAPONS	0	0	1	0	0	0	0	0	0	0	0	0	0	1	0	1	0	0	0	1	1	0	1	0	6 / 0%
<u>Totals</u>	508 / 4%	390 / 3%	333 / 3%	346 / 3%	356 / 3%	128 / 1%	352 / 3%	654 / 5%	692 / 5%	604 / 5%	587 / 5%	653 / 5%	445 / 3%	460 / 4%	637 / 5%	779 / 6%	703 / 5%	373 / 3%	521 / 4%	740 / 6%	562 / 4%	699 / 5%	723 / 6%	637 / 5%	12882 / 100%

•

2017	Hour of th	ie Day																						
Incident Type Groups	<u>0:00:00</u>	<u>1:00:00</u> <u>2:00</u> :	<u>00 3:00:00</u>	<u>4:00:00</u>	<u>5:00:00</u>	<u>6:00:00</u>	<u>7:00:00</u>	<u>8:00:00</u>	<u>9:00:00</u>	<u>10:00:00</u>	11:00:00	12:00:00	13:00:00	<u>14:00:00</u>	<u>15:00:00</u>	<u>16:00:00</u>	<u>17:00:00</u>	<u>18:00:00</u>	<u>19:00:00</u>	<u>20:00:00</u>	<u>21:00:00</u>	22:00:00	<u>23:00:00</u>	<u>Totals</u>
<u>911 CALLS</u>	4	1 1	2	2	0	1	4	2	3	7	7	4	7	1	9	3	3	4	3	4	5	2	10	89 / 1%
<u>ADMIN</u>	20	4 4	3	3	7	7	20	21	32	25	20	12	23	34	29	13	9	14	14	6	4	11	7	342 / 3%
<u>ALARM</u>	4	9 3	3	7	4	9	9	20	12	11	11	12	13	8	12	7	7	10	5	6	5	5	3	195 / 2%
<u>ALCOHOL</u>	0	0 0	0	0	0	0	0	0	0	0	0	0	0	0	0	0	0	0	0	0	0	1	0	1/0%
ANIMAL	1	0 0	2	0	1	3	14	11	7	7	11	9	8	12	9	9	7	12	6	5	3	5	2	144 / 1%
ARREST	0	1 0	1	1	1	0	0	0	0	1	1	0	1	0	1	0	2	1	3	2	1	1	0	18 / 0%
ASSAULT	0	0 0	0	0	0	0	0	0	0	0	0	1	0	0	0	0	0	0	0	0	0	0	0	1/0%
<u>BURGLARY</u>	0	0 0	0	0	0	0	1	0	0	0	2	0	0	1	0	0	1	2	0	0	2	0	1	10 / 0%
<u>DEATHS</u>	0	0 0	0	0	0	0	0	0	0	0	0	0	0	0	0	0	0	0	0	0	0	0	0	0 / 0%
DISORD CONDCT	0	0 2	0	0	0	0	1	1	1	1	3	1	2	3	3	0	4	5	2	3	1	1	0	34 / 0%
<u>DISTURBANCE</u>	0	1 1	1	0	0	1	0	0	0	0	0	0	1	1	4	3	4	1	5	1	5	3	0	32 / 0%
<u>DRUGS</u>	0	0 0	0	0	0	0	0	0	0	0	0	0	0	0	0	0	0	1	0	0	0	0	0	1/0%
EMS	2	3 5	4	2	4	5	6	7	7	6	9	11	14	11	10	7	7	8	10	10	9	4	2	163 / 1%
FAMILY	0	3 0	1	0	0	0	0	0	0	1	1	0	0	2	1	0	4	1	1	4	1	1	0	21 / 0%
<u>FIRE</u>	3	2 3	0	0	5	2	4	11	9	9	10	5	6	13	6	9	11	10	7	6	3	1	4	139 / 1%
FIRE MARSHAL	0	0 0	0	0	0	0	0	0	0	0	0	0	0	0	0	0	0	0	0	0	0	0	0	0 / 0%
FRAUD	0	0 0	0	0	0	0	0	0	0	2	0	0	2	0	4	0	1	0	0	0	0	0	0	9 / 0%
GENERAL ASSIST	184	216 232	212	176	67	108	175	235	210	170	188	110	150	194	257	198	87	95	159	136	125	157	189	4030 / 34%
<u>KIDNAP</u>	0	0 0	0	0	0	0	0	0	0	0	0	0	0	0	0	0	0	0	0	0	0	0	0	0 / 0%
LOST & FOUND	2	1 0	1	0	0	0	0	2	2	5	1	3	5	2	3	1	5	2	0	1	0	1	1	38 / 0%
NOTIFICATION	1	0 0	0	0	0	0	3	4	6	1	4	2	1	4	3	3	1	0	0	2	1	4	2	42 / 0%
OEM	0	0 0	0	0	0	0	0	0	0	0	0	0	0	0	0	0	1	0	0	0	0	0	0	1 / 0%
<u>OTHER</u>	3	2 5	2	1	2	6	19	23	12	14	16	11	16	14	19	14	9	11	8	11	7	4	5	234 / 2%
PATROL DUTIES	28	13 2	6	16	14	3	2	0	1	1	4	1	3	5	4	26	5	5	9	6	6	7	10	177 / 1%
POLLUTE	0	1 0	0	0	0	0	0	1	0	0	0	0	0	1	1	0	0	0	0	0	0	0	0	4 / 0%
PROP DAMAGE	0	0 0	0	0	0	0	1	0	1	3	2	2	2	0	4	3	2	1	0	0	0	1	0	22 / 0%
ROBBERY	0	0 0	0	0	0	0	0	0	0	0	0	0	0	0	0	0	0	0	0	0	0	0	0	0 / 0%
SERVICE	1	1 0	0	0	0	0	0	0	2	3	2	0	0	1	1	1	3	1	2	1	0	1	0	20 / 0%
SEX	0	0 0	0	0	0	0	0	0	0	0	0	0	0	0	0	0	0	0	0	0	0	0	0	0 / 0%
<u>SUSPICIOUS</u>	1	2 4	1	1	1	2	2	1	1	4	6	6	8	8	7	6	5	4	6	5	5	10	8	104 / 1%
<u>THEFT</u>	0	0 0	0	0	0	0	0	1	0	1	2	2	0	1	3	1	2	0	0	1	0	0	0	14 / 0%
<u>TRAFFIC</u>	240	167 81	46	54	20	114	_ 253	268	304	260	256	181	195	253	381	389	207	322	481	300	379	434	367	5952 / 50%
<u>WEAPONS</u>	2	0 0	0	0	0	0	0	0	0	0	2	2	1	0	1	0	0	0	0	1	0	0	0	9 / 0%
Totals	496 / 4%	427 / 4% 343 /	3%   285 / 2%	6   <b>263 / 2</b> %	126 / 1%	261 / 2%	514 / 4%	608 / 5%	610 / 5%	532 / 4%	558 / 5%	375 / 3%	458 / 4%	569 / 5%	772 / 7%	693 / 6%	387 / 3%	510 / 4%	721 / 6%	511 / 4%	562 / 5%	654 / 6%	611 / 5%	11846 / 100%

•

1

2018	2018 Hour of the Day																								
Incident Type Groups	<u>0:00:00</u>	<u>1:00:00</u>	2:00:00	<u>3:00:00</u>	<u>4:00:00</u>	<u>5:00:00</u>	<u>6:00:00</u>	<u>7:00:00</u>	<u>8:00:00</u>	<u>9:00:00</u>	<u>10:00:00</u>	<u>11:00:00</u>	12:00:00	<u>13:00:00</u>	14:00:00	<u>15:00:00</u>	16:00:00	17:00:00	18:00:00	<u>19:00:00</u>	20:00:00	21:00:00	22:00:00	<u>23:00:00</u>	<u>Totals</u>
911 CALLS	1	1	0	3	2	0	1	1	2	3	3	11	4	8	5	5	2	8	4	2	3	4	3	6	82 / 1%
ADMIN	29	20	8	13	13	12	5	11	24	31	47	27	22	42	51	38	39	37	34	26	34	25	39	12	639 / 5%
ALARM	3	4	4	4	7	0	5	11	18	9	4	8	8	10	10	7	5	9	7	10	8	8	4	7	170 / 1%
ALCOHOL	0	0	0	0	0	0	0	0	0	0	0	0	0	0	0	0	0	0	0	0	0	0	0	0	0 / 0%
ANIMAL	4	1	2	1	0	1	6	11	8	5	8	7	7	7	3	7	7	8	10	8	5	3	1	3	123 / 1%
<u>ARREST</u>	3	0	0	0	0	0	0	2	0	1	3	0	2	1	1	3	2	1	8	0	3	0	1	0	31 / 0%
<u>ASSAULT</u>	0	0	0	0	0	0	0	0	0	0	0	0	0	0	0	0	0	0	0	0	0	0	0	0	0 / 0%
<u>BURGLARY</u>	1	0	0	1	0	0	0	0	2	1	1	0	1	2	2	0	1	0	0	2	0	0	0	0	14 / 0%
<u>DEATHS</u>	0	0	0	0	0	0	0	0	0	1	0	0	0	0	0	0	0	0	0	0	0	0	0	0	1 / 0%
DISORD CONDCT	0	0	0	0	1	0	0	1	0	2	6	1	2	3	2	0	3	1	1	3	5	0	1	0	32 / 0%
<u>DISTURBANCE</u>	1	1	0	0	0	0	0	1	1	0	0	0	2	0	3	2	3	1	0	4	3	2	2	2	28 / 0%
<u>DRUGS</u>	0	0	0	0	0	0	0	0	0	0	0	0	0	1	0	0	0	0	0	0	1	0	0	1	3 / 0%
<u>EMS</u>	4	3	0	5	6	3	3	2	6	14	8	12	8	13	8	9	9	5	8	10	8	7	4	5	160 / 1%
<u>FAMILY</u>	0	1	0	1	0	0	0	0	1	0	0	1	1	0	0	0	1	2	1	3	0	2	2	3	19 / 0%
<u>FIRE</u>	2	1	0	0	2	4	0	3	7	8	12	7	12	20	15	14	16	14	7	8	8	2	4	7	173 / 1%
FIRE MARSHAL	0	0	0	0	0	0	0	0	0	0	0	0	0	0	0	0	0	0	0	0	0	0	0	0	0 / 0%
FRAUD	0	0	0	0	0	0	0	0	0	0	2	1	1	0	1	1	0	0	1	0	0	0	0	1	8 / 0%
GENERAL ASSIST	181	179	182	203	158	43	117	180	173	199	215	192	135	129	213	280	187	103	139	172	108	137	207	216	4048 / 34%
<u>KIDNAP</u>	0	0	0	0	0	0	0	0	0	0	0	0	0	0	0	0	0	0	0	0	0	0	0	0	0 / 0%
LOST & FOUND	1	1	1	0	1	1	0	0	0	4	2	1	4	2	2	1	1	4	0	2	0	0	1	2	31 / 0%
NOTIFICATION	1	2	0	1	1	0	0	3	1	2	2	2	0	2	3	2	1	2	0	3	2	0	4	2	36 / 0%
<u>OEM</u>	0	0	0	0	0	0	0	0	0	0	0	0	0	0	0	0	0	0	0	0	0	1	0	0	1 / 0%
OTHER	8	5	5	0	3	1	5	26	17	13	15	18	11	8	16	14	15	11	15	8	9	4	7	8	242 / 2%
PATROL DUTIES	70	40	15	15	46	111	2	4	2	2	2	3	3	4	8	26	50	37	7	6	6	6	13	28	506 / 4%
POLLUTE	0	0	0	0	0	0	0	0	0	2	1	2	0	0	0	0	0	0	0	0	0	0	0	1	6 / 0%
PROP DAMAGE	0	0	0	0	0	0	0	2	2	2	0	0	0	1	2	0	1	1	0	1	0	0	0	0	12 / 0%
ROBBERY	0	0	0	0	0	0	0	0	0	0	0	0	0	1	0	0	0	0	0	0	0	0	0	0	1 / 0%
<u>SERVICE</u>	1	0	0	0	1	1	0	1	2	2	3	4	1	1	5	0	3	2	1	1	3	0	4	0	36 / 0%
<u>SEX</u>	0	0	0	0	0	0	0	0	0	0	0	0	0	0	0	0	0	0	0	0	1	0	0	0	1/0%
<u>SUSPICIOUS</u>	4	1	3	1	0	1	0	3	0	3	6	4	4	3	4	5	11	5	6	2	4	5	4	5	84 / 1%
THEFT	0	0	0	0	0	0	0	1	0	2	3	3	4	1	4	4	0	3	2	2	0	0	0	1	30 / 0%
TRAFFIC	216	90	37	36	26	16	171	328	315	234	213	213	129	129	233	342	337	195	317	447	324	353	353	343	5397 / 45%
<u>WEAPONS</u>	0	0	0	0	0	0	0	0	1	0	0	0	0	0	1	0	0	0	2	0	1	0	0	0	5 / 0%
<u>Totals</u>	530 / 4%	350 / 3%	257 / 2%	284 / 2%	267 / 2%	194 / 2%	315 / 3%	591 / 5%	582 / 5%	540 / 5%	556 / 5%	517 / 4%	361 / 3%	388 / 3%	592 / 5%	760 / 6%	694 / 6%	449 / 4%	570 / 5%	720 / 6%	536 / 4%	559 / 5%	654 / 5%	653 / 5%	11919 / 100%

, ,

2019	Hour of th	ie Day																							
Incident Type Groups	<u>0:00:00</u>	<u>1:00:00</u>	<u>2:00:00</u>	<u>3:00:00</u>	<u>4:00:00</u>	<u>5:00:00</u>	<u>6:00:00</u>	<u>7:00:00</u>	<u>8:00:00</u>	<u>9:00:00</u>	<u>10:00:00</u>	11:00:00	<u>12:00:00</u>	13:00:00	<u>14:00:00</u>	<u>15:00:00</u>	16:00:00	<u>17:00:00</u>	<u>18:00:00</u>	<u>19:00:00</u>	20:00:00	21:00:00	22:00:00	23:00:00	<u>Totals</u>
<u>911 CALLS</u>	5	4	1	4	1	1	4	0	1	4	4	3	2	6	4	4	4	3	11	2	7	5	7	5	<b>92 /</b> 1%
ADMIN	8	3	10	18	8	4	9	6	10	18	22	23	14	15	23	19	12	11	11	10	11	14	16	6	301 / 3%
ALARM	2	3	3	4	5	4	8	7	16	16	10	11	8	6	8	11	11	7	16	6	7	5	4	1	179 / 2%
ALCOHOL	0	0	1	0	0	0	0	0	0	0	0	0	0	0	0	0	0	0	0	0	0	0	0	0	1/0%
ANIMAL	3	1	0	3	1	2	1	5	6	13	7	5	6	6	15	7	7	9	9	7	5	12	4	2	136 / 1%
ARREST	2	2	0	0	1	0	0	1	0	1	1	1	0	0	0	0	1	1	4	1	2	2	4	0	24 / 0%
<u>ASSAULT</u>	0	0	0	1	0	0	0	0	0	0	1	0	0	0	0	0	1	0	0	0	0	0	0	0	3 / 0%
BURGLARY	0	0	1	0	0	0	0	0	1	2	1	0	0	1	0	1	1	0	0	0	1	0	0	0	9 / 0%
DEATHS	0	0	0	0	0	0	0	0	0	1	0	0	1	0	0	0	0	0	0	0	0	0	0	0	2 / 0%
DISORD CONDCT	0	0	0	0	0	0	0	1	0	3	2	3	1	0	1	1	2	3	0	1	1	2	1	0	22 / 0%
<u>DISTURBANCE</u>	1	0	0	1	1	0	1	3	1	0	1	3	0	1	1	0	4	2	3	3	0	5	3	2	36 / 0%
<u>DRUGS</u>	0	0	0	0	0	0	0	0	0	0	0	0	0	0	0	0	0	0	0	0	0	0	0	0	0 / 0%
EMS	3	2	3	2	2	1	5	3	4	4	6	6	4	12	8	8	4	5	7	10	8	7	6	6	126 / 1%
<u>FAMILY</u>	1	0	0	0	0	1	0	1	0	0	0	0	1	0	1	1	0	0	1	2	1	1	0	1	12 / 0%
<u>FIRE</u>	4	4	2	2	3	1	4	5	3	7	12	5	8	10	7	12	7	8	14	12	13	2	6	4	155 / 1%
FIRE MARSHAL	0	0	0	0	0	0	0	0	0	0	0	0	0	0	0	0	0	0	0	0	0	0	0	0	0 / 0%
FRAUD	0	0	0	0	0	0	1	0	0	1	1	1	0	0	2	1	2	1	1	0	1	0	0	0	12 / 0%
<u>GENERAL ASSIST</u>	237	168	141	262	159	28	94	109	129	155	151	111	56	104	143	182	123	65	107	157	93	130	178	185	3267 / 30%
KIDNAP	0	0	0	0	0	0	0	0	0	0	0	0	0	0	0	0	0	0	0	0	0	0	0	0	0 / 0%
LOST & FOUND	1	1	0	0	0	0	0	0	2	0	4	2	2	2	0	1	2	1	1	1	2	3	0	1	26 / 0%
NOTIFICATION	0	1	0	0	0	1	1	4	4	4	3	1	2	1	0	2	1	2	2	3	1	0	0	1	34 / 0%
<u>OEM</u>	0	0	0	0	0	0	0	0	0	0	0	0	0	0	0	0	0	0	0	0	0	1	0	0	1/0%
<u>OTHER</u>	4	6	4	4	3	1	4	42	18	10	15	16	5	9	11	17	10	8	5	7	8	7	10	3	227 / 2%
PATROL DUTIES	20	23	6	25	75	75	3	0	1	3	1	4	5	8	9	28	58	32	4	7	12	5	2	7	413 / 4%
POLLUTE	0	0	0	0	0	0	0	0	0	0	0	2	0	1	2	1	1	0	0	0	0	0	0	0	7 / 0%
PROP DAMAGE	0	0	0	0	0	0	1	0	2	3	1	1	3	1	1	1	3	0	1	1	0	0	0	0	19 / 0%
<u>ROBBERY</u>	0	0	0	0	0	0	0	0	0	0	0	0	0	0	0	0	0	0	0	0	0	0	0	0	0 / 0%
<u>SERVICE</u>	1	0	0	0	0	0	0	0	0	0	1	0	0	0	0	1	2	2	1	0	0	0	0	0	8 / 0%
<u>SEX</u>	0	0	0	0	0	0	0	0	0	0	0	0	0	0	0	0	0	0	0	0	0	0	0	0	0 / 0%
<u>SUSPICIOUS</u>	3	1	1	3	1	1	0	2	6	0	4	6	7	3	6	8	4	3	7	4	4	4	3	2	83 / 1%
THEFT	0	0	0	0	0	0	2	1	1	2	1	2	3	1	1	0	3	3	1	0	0	0	0	0	21 / 0%
<u>TRAFFIC</u>	175	96	57	64	60	13	150	431	432	331	252	225	134	157	261	350	361	214	299	496	312	315	328	273	5786 / 53%
WEAPONS	1	0	0	0	0	0	0	0	0	0	1	0	0	0	0	0	0	0	1	0	0	0	1	0	4 / 0%
<u>Totals</u>	471 / 4%	315 / 3%	230 / 2%	393 / 4%	320 / 3%	133 / 1%	288 / 3%	621 / 6%	637 / 6%	578 / 5%	502 / 5%	431 / 4%	262 / 2%	344 / 3%	504 / 5%	656 / 6%	624 / 6%	380 / 3%	506 / 5%	730 / 7%	489 / 4%	520 / 5%	573 / 5%	499 / 5%	11006 / 100%

•

2020	Hour of th	e Day														ſ									
Incident Type Groups	0:00:00	1:00:00	2:00:00	3:00:00	<u>4:00:00</u>	<u>5:00:00</u>	<u>6:00:00</u>	7:00:00	8:00:00	<u>9:00:00</u>	<u>10:00:00</u>	11:00:00	12:00:00	13:00:00	14:00:00	15:00:00	16:00:00	17:00:00	18:00:00	19:00:00	20:00:00	21:00:00	22:00:00	23:00:00	Totals
911 CALLS	2	1	2	2	1	0	0	6	5	6	7	6	3	5	8	8	4	6	1	4	3	12	10	3	105 / 1%
ADMIN	16	28	9	16	15	6	5	10	4	20	17	20	10	15	17	26	34	17	20	20	19	19	15	10	388 / 4%
ALARM	0	2	7	2	2	2	4	9	9	7	8	4	5	10	6	3	5	7	8	6	2	3	7	7	125 / 1%
<u>ALCOHOL</u>	0	0	0	0	0	0	0	0	0	0	0	0	0	0	0	0	0	0	0	0	0	0	0	0	0 / 0%
ANIMAL	1	1	0	0	1	1	4	3	7	11	10	7	8	13	5	10	13	10	9	5	0	2	1	3	125 / 1%
ARREST	0	0	0	0	0	0	0	0	0	1	0	1	2	0	0	0	0	1	1	0	0	0	0	1	7 / 0%
<u>ASSAULT</u>	0	0	0	0	0	0	0	0	0	0	0	0	0	0	0	0	0	0	0	0	0	0	0	0	0 / 0%
BURGLARY	0	0	0	0	0	0	0	0	1	2	0	0	0	1	1	2	0	0	0	0	0	0	0	0	7 / 0%
<u>DEATHS</u>	0	0	0	0	0	0	0	0	0	0	0	0	0	0	0	0	0	0	0	0	0	0	0	1	1/0%
DISORD CONDCT	2	0	0	0	0	0	0	0	0	2	1	3	2	3	4	1	4	1	3	4	5	1	1	0	37 / 0%
DISTURBANCE	1	2	0	0	0	0	0	0	0	0	1	0	2	2	5	3	4	3	1	2	1	5	6	5	43 / 0%
DRUGS	0	0	0	0	0	0	0	0	0	0	0	0	0	0	0	0	0	0	0	0	0	0	0	0	0 / 0%
EMS	3	1	4	2	1	1	5	7	6	4	10	5	8	10	9	9	9	9	8	6	5	8	3	6	139 / 1%
FAMILY	0	0	1	0	0	0	0	1	0	0	1	0	2	0	2	0	3	0	2	1	0	2	3	1	19 / 0%
<u>FIRE</u>	2	2	2	1	1	4	4	4	5	11	6	9	6	3	7	6	7	6	3	10	10	3	1	2	115 / 1%
FIRE MARSHAL	0	0	0	0	0	0	0	0	0	0	0	0	0	0	0	0	0	0	0	0	0	0	0	0	0 / 0%
<u>FRAUD</u>	0	0	0	0	0	0	0	0	0	0	1	0	0	1	0	1	0	0	0	0	0	0	0	0	3 / 0%
GENERAL ASSIST	273	194	193	192	217	42	149	201	225	208	193	180	117	131	147	150	160	101	132	200	217	224	207	257	4310 / 45%
<u>KIDNAP</u>	0	0	0	0	0	0	0	0	0	0	0	0	0	0	0	0	0	0	0	0	0	0	0	0	0 / 0%
LOST & FOUND	0	0	0	0	0	0	0	0	0	1	1	2	1	2	2	2	1	6	3	2	0	2	0	1	26 / 0%
NOTIFICATION	0	2	0	0	0	0	0	0	0	2	1	3	1	0	2	0	2	1	2	0	2	1	2	1	22 / 0%
OEM	0	0	0	0	0	0	0	0	0	0	0	0	0	0	0	0	0	0	0	0	0	0	0	0	0 / 0%
<u>OTHER</u>	19	5	5	2	5	3	5	15	16	25	21	15	14	12	13	15	17	9	9	11	11	13	9	8	277 / 3%
PATROL DUTIES	19	47	7	26	57	50	1	1	2	1	2	4	5	6	20	27	32	36	9	11	16	8	3	9	399 / 4%
<u>POLLUTE</u>	0	0	0	0	0	0	0	0	0	0	0	1	1	0	1	2	1	1	2	1	0	0	0	0	10 / 0%
PROP DAMAGE	0	0	0	0	0	0	0	0	1	0	0	0	1	1	1	0	1	0	0	0	0	0	0	0	5 / 0%
<u>ROBBERY</u>	0	0	0	0	0	0	0	0	0	0	0	0	0	0	0	0	0	0	0	0	0	0	0	0	0 / 0%
<u>SERVICE</u>	3	1	1	0	2	0	0	0	0	0	2	2	0	0	0	2	2	1	2	2	2	0	2	1	25 / 0%
<u>SEX</u>	0	0	0	0	0	0	0	0	0	0	0	0	0	0	0	0	0	0	0	0	0	0	0	0	0 / 0%
<u>SUSPICIOUS</u>	1	2	1	0	1	0	0	2	0	5	3	2	6	3	7	7	3	3	3	9	2	5	7	4	76 / 1%
THEFT	1	0	0	0	0	0	0	1	0	4	1	0	1	2	0	4	3	1	2	0	0	1	2	1	24 / 0%
<u>TRAFFIC</u>	93	74	41	26	19	23	122	260	223	182	169	130	80	102	109	177	167	117	168	241	237	238	137	171	3306 / 34%
WEAPONS	0	0	0	0	0	0	0	0	0	0	1	1	0	0	0	1	0	0	0	0	0	0	1	0	4 / 0%
<u>Totals</u>	436 / 5%	362 / 4%	273 / 3%	269 / 3%	322 / 3%	132 / 1%	299 / 3%	520 / 5%	504 / 5%	492 / 5%	456 / 5%	395 / 4%	275 / 3%	322 / 3%	366 / 4%	456 / 5%	472 / 5%	336 / 4%	388 / 4%	535 / 6%	532 / 6%	547 / 6%	417 / 4%	492 / 5%	9598 / 100%

Ł

2021	Hour of t	he Day						· · ·																	
Incident Type Groups	0:00:00	1:00:00	<u>2:00:00</u>	3:00:00	4:00:00	5:00:00	6:00:00	7:00:00	8:00:00	9:00:00	10:00:00	11:00:00	12:00:00	13:00:00	14:00:00	15:00:00	16:00:00	17:00:00	18:00:00	19:00:00	20:00:00	21:00:00	22:00:00	23:00:00	Totals
911 CALLS	1	1	1	2	4	2	0	1	2	6	2	4	3	2	5	5	4	3	3	4	2	5	3	3	68 / 1%
ADMIN	8	9	7	14	22	13	12	11	13	14	25	19	13	18	29	28	20	20	11	11	6	18	16	15	372/3%
ALARM	3	3	4	5	0	7	5	6	12	4	5	8	2	5	5	3	3	5	5	3	4	3	2	5	107/1%
ALCOHOL	0	0	0	0	0	0	0	0	0	0	0	0	0	0	0	0	0	0	0	0	0	0	0	0	0/0%
ANIMAL	1	1	2	0	0	0	5	9	12	5	6	6	4	4	6	6	4	12	5	10	6	4	0	0	108/1%
<u>ARREST</u>	1	0	0	0	0	0	0	0	0	0	1	0	0	1	0	0	1	0	0	1	1	1	1	1	9/0%
ASSAULT	0	0	0	0	0	0	0	0	0	0	0	0	0	0	0	0	0	0	0	0	0	0	0	0	0/0%
BURGLARY	0	0	0	0	0	1	0	0	0	0	2	0	0	2	0	0	3	0	0	1	1	1	0	0	11/0%
<u>DEATHS</u>	0	0	0	0	0	0	0	0	0	0	0	0	0	0	0	0	0	0	0	0	0	0	0	0	0/0%
DISORD CONDCT	0	0	0	0	0	0	0	1	1	1	1	1	3	3	2	2	2	1	1	2	1	2	1	1	26 / 0%
DISTURBANCE	2	1	2	0	0	0	0	0	0	0	1	1	0	2	1	3	2	0	2	1	5	7	2	1	33 / 0%
DRUGS	0	0	0	0	0	0	0	0	0	0	0	0	0	0	0	0	0	0	0	0	0	0	0	0	0/0%
EMS	3	3	2	2	2	5	3	5	6	10	7	8	8	6	9	14	12	5	9	9	3	11	7	9	158 / 1%
FAMILY	0	1	0	2	0	1	0	0	1	0	1	0	1	0	3	2	1	2	3	1	3	2	2	3	29/0%
FIRE	0	1	2	1	0	0	3	6	6	13	7	8	7	5	7	12	10	6	6	5	6	8	6	2	127 / 1%
FIRE MARSHAL	0	0	0	0	0	0	0	0	0	0	0	0	0	0	0	0	0	0	0	0	0	0	0	0	0/0%
FRAUD	0	0	0	0	0	0	0	0	3	1	1	0	1	3	0	4	2	0	0	0	0	0	0	0	15/0%
GENERAL ASSIST	264	230	209	227	150	35	76	133	103	144	151	147	64	112	144	155	172	139	139	141	155	185	230	244	3749 / 35%
<u>KIDNAP</u>	0	0	0	0	0	0	0	0	0	0	0	0	0	0	0	0	0	0	0	0	0	0	0	0	0/0%
LOST & FOUND	0	0	0	0	1	0	1	0	0	1	2	2	2	2	1	1	0	1	3	0	1	0	1	0	19/0%
NOTIFICATION	0	0	1	1	0	0	1	2	3	4	0	1	3	1	2	4	2	2	1	1	4	1	1	1	36/0%
<u>OEM</u>	0	0	0	0	0	0	0	0	0	0	0	0	0	0	0	0	0	0	0	0	0	0	0	0	0/0%
OTHER	2	2	0	0	1	1	5	8	13	3	8	8	3	7	17	12	17	6	8	4	10	2	6	8	151 / 1%
PATROL DUTIES	31	23	9	18	93	39	0	1	0	1	1	9	7	8	13	27	49	23	3	10	19	4	8	23	419 / 4%
POLLUTE	0	0	0	0	0	0	0	0	0	0	0	1	0	0	1	0	0	0	0	0	0	0	0	0	2/0%
PROP DAMAGE	0	0	0	0	0	0	0	3	0	1	2	4	2	1	. 1	1	0	0	0	0	0	1	0	0	16/0%
ROBBERY	0	0	0	0	0	0	0	0	0	0	0	0	0	1	0	0	0	0	0	0	0	0	0	0	1/0%
SERVICE	0	0	0	0	0	0	0	0	0	0	0	0	0	1	2	1	0	1	0 ·	1	1	3	1	1	12 / 0%
SEX	0	0	0	0	0	0	0	0	0	0	0	0	0	0	0	0	0	0	0	0	0	0	0	0	0/0%
SUSPICIOUS	4	1	0	0	4	1	0	0	1	3	4	4	4	2	1	1	2	3	2	4	3	5	4	6	59 / 1%
THEFT	0	0	0	0	0	0	0	0	2	1	1	1	1	0	6	3	2	3	0	1	2	2	0	0	25/0%
<u>TRAFFIC</u>	74	42	36	19	31	21	135	316	338	298	239	210	134	188	274	439	360	192	242	437	363	397	304	185	5274 / 49%
WEAPONS	0	1	0	0	0	0	0	0	0	0	0	0	0	0	0	1	0	0	0	0	1	0	0	0	3/0%
Totals	394 / 4%	319 / 3%	275 / 3%	291 / 3%	308/3%	126 / 1%	246 / 2%	502 / 5%	516 / 5%	510 / 5%	467 / 4%	442 / 4%	262 / 2%	374 / 3%	529 / 5%	724 / 7%	668 / 6%	424 / 4%	443 / 4%	647 / 6%	597 / 6%	662 / 6%	595 / 5%	508 / 5%	10829 / 100%